


HONEY BEE EDUCATION PROGRAM LESSONS FOR GRADES K-5



Florida Department of Agriculture and Consumer Services
Adam H. Putnam, Commissioner

WHAT'S THE BUZZ ON BEES?

Honey Bee Education Program




TABLE OF CONTENTS

WHAT'S THE BUZZ ON BEES

INTRODUCTION

A: LESSON A

What are honey bees and why are they important?

Activities: Know - Want - Learn, Word Match, Word Search - More than honey!, What do bees do?, How bees grow?



How do bees make honey? What's inside a honey bee, a hive and a flower?

Activities: Know - Want - Learn, Word Match, Bee Maze, Identify Bee Parts, The Power of a Flower (advanced version), The Power of a Flower (simple version), Activation Pollination

C: LESSON C

What keeps a beekeeper busy?

Activities: Know - Want - Learn, Word Match, Crossword Puzzle, Bee Maze

D: LESSON D

Africanized Honey Bees

Bee Aware of Your Environment ... Look, Listen and Run!

Activities: Know - What - Learn, Where Bees Might Be, Compare and Contrast, Word Match, Letter to Parent or Guardian

E: BONUS ACTIVITIES

Identify Bee Parts Inside and Out Bissy Bee Trivia Help Bissy and Grizelda Figure Out Their Differences (Math Activity) Create a Bee (Art Activity)

F: APPENDICES

Glossary
Additional Teacher Resources
Information Sources
Activity Answer Sheets

WHAT'S THE BUZZ ON BEES?

My name is Bissy Bee. Welcome to the first edition of What's the Buzz on Bees, prepared by me and the Florida Department of Agriculture & Consumer Services' Division of Plant Industry.

In this day and age, many adults, let alone children, do not know the source of their food. They think it just appears in the grocery store. They sadly have lost the connection with the plants and animals that provide the food on our tables. The honey bee is a critical link in the chain of how fruits, nuts and vegetables are produced.

Not to brag, but the insect world is fascinating, and children seem to be particularly intrigued by it. These lessons on the honey bee should provide entertaining education to your classes.

The following four lessons are designed to help you teach students in grades K-5 many interesting facts about honey bees including:

LESSON A: WHAT ARE HONEY BEES AND WHY ARE THEY SO IMPORTANT?

Students will learn what a honey bee is, the social structure of honey bees and their role in the hive, and about the behavior of insects that are similar to honey bees.

LESSON B: HOW DO BEES MAKE HONEY? WHAT'S INSIDE A HONEY BEE, A HIVE, AND A FLOWER?

Students will learn what pollination is, how bees behave, how beehives are constructed, what products are found inside the hive, the parts of a honey bee, and the parts of a flower.

LESSON C: WHAT KEEPS A BEEKEEPER BUSY?

Students will learn the difference between feral and managed bee colonies, the basic structure of a beehive, what beekeepers do and the equipment they use, and how beehives are moved around to help pollinate crops.

LESSON D: AFRICANIZED HONEY BEES BEE AWARE OF YOUR ENVIRONMENT ... LOOK, LISTEN, AND RUN!

Students will learn the importance of managed honey bees, how to describe the differences between Africanized and European honey bees, how to prevent Africanized bees from establishing nests in and around their homes and schools, how to prevent potential stinging incidents, and what to do if they are

attacked by bees or other stinging insects.



INTRODUCTION

Each of the four lessons provides the following:

OVERVIEW – Bissy Bee provides detailed information on each lesson's topic. This information should be read by the teacher to the class. A vocabulary list is provided with each lesson and is intended to be given to students prior to the lesson, so they can refer to it while the teacher is reading the overview.

ACTIVITY SHEETS – Exercises are included with each lesson to be performed by the students with direction from the teacher.

SUNSHINE STATE STANDARDS - Outlines how each lesson fulfills the goals of the Sunshine State Standards.

OBJECTIVES – Lists what the students will learn in each of the lessons.

VOCABULARY - Every vocabulary word has been highlighted in the text (first use only) and defined in the glossary.


ARTWORK AND GRAPHIC DESIGN – All the illustrations are original artwork by DPI employee Kathryn Shepard. The layout of the lessons was done by DPI graphic artist Scott Burton. Writing was done by Kathryn Shepard, Denise Feiber and Ellen Dyck. Oh yes, and of course, Bissy Bee had a lot to do with every aspect of the lessons.

ACKNOWLEDGEMENTS – Thanks to others who participated in the development of this curriculum including: the University of Florida's Institute of Food and Agricultural Sciences' Honey Bee Research and Extension Laboratory, Alachua County School Board, and Florida Agriculture in the Classroom, Inc.

For more information, contact Denise Feiber, APR, Public Information Director, Florida Department of Agriculture & Consumer Services Division of Plant Industry. 352/372-3505 x102 feiberd@doacs.state.fl.us

END OF INTRODUCTION —

WHAT ARE HONEY BEES AND WIN ARE THEY SO MPORTANT?



Florida, Protection through Detection
Florida Department of Agriculture & Consumer Services

WHAT ARE HONEY BEES AND WHY ARE THEY IMPORTANT?

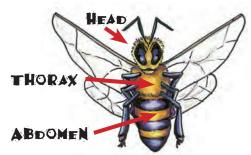


OVERVIEW:

Hi, I'm Bissy Bee. Do you know what a honey bee is? Do you know what one looks

like? Well for starters. honey bees are small animals that


are part of a class called **insects**. Insects have similar characteristics or traits. Many, like the honey bee, have two pairs of wings, three pairs of legs, and a body that is divided into three parts.



They have a head, a thorax (which is the middle part of their body) and an abdomen. Some other examples of insects are flies. crickets, mosquitoes, beetles, and butterflies. Honey bees also have short hairs on their bodies and their legs, and they are orange-brown to almost black in color. There are approximately 20 to 30 million species of insects in the world and currently scientists have identified around 920,000. And with each passing year about 2,000 new insects are identified.

Insects have been around for many years. In fact, honey bees have been in existence for over 40 million years. However, the honey bees that we know are not native to the United States. They were brought over by European settlers in the early 1600's to produce honey and beeswax which were used in everyday Spanish life. Since then, honey bees have successfully spread throughout the world.

Honey bees are very important. Why do you think they are so important? Honey bees are the strongest link in the chain between the people who grow the food and the people who eat the food. Without honey bee pollination, the food we eat could decrease by 1/3rd. Foods such as watermelons. cucumbers, squash, blueberries and strawberries, as well as many others fruits, vegetables and nuts, are all pollinated by honey bees. In addition to pollinating crops, the honey produced by Florida honey bees is some of the best in the nation. Honey bees contribute millions of dollars to Florida's economy each year.



BISSY'S NEWS!

A single honey bee colony has 40,000 to 60,000 bees

SUPPLY STATE

Students will:

- ■Know that the size of a population is dependent upon the available resources within its community.
- ■Read the text and determine the main idea or essential message, identify relevant supporting details and facts, and arrange events in chronological order.
- ■Know the way that plants, animals, and protists interact.

Students will learn:

- ■What a honey bee is and characteristics of all insects
- ■The social structure of honey bees and their roles in the hive
- ■About the behavior of insects that look similar to bees

WOCADULADY8

Honey bee Drone Insect Thorax Abdomen Pollination Colony Hive

Pollen baskets Nectar

Proboscis Compound eyes Fertilized Larva

Queen Pupa Worker Solitary



Honey bees are social insects. **Do you know what social insects are?** They are insects that like to live in large groups; these large groups of honey bees are called colonies. A single **colony** will have anywhere from 40,000 to 60,000 bees. With so many bees in each colony, it is important that different jobs are given to different bees, and that each bee knows what it should be doing. Organization is important because the success of the colony depends on how well the bees perform their jobs.

To function well as a group, the entire colony must work as a team for the good of the hive. **Do you know what a hive is?** A **hive** is the bee's nest or home where eggs are laid and honey is stored.

Within the hive, there are three types of bees: the queen, workers, and drones. Each has its own particular purpose in the hive. In a hive there is only one queen. The



queen, as well as worker bees, have stingers which they will use to defend their territory. The queen is able to sting multiple times; while worker bees can only sting once. Drones do not have stingers. The queen is the largest bee in the hive, with a longer abdomen and a shiny thorax. She keeps the colony going by laying as many eggs as possible. A productive queen will lay as many as 2,000 eggs in a single day.

The worker bees make up the largest portion of the hive, although they are the smallest bees in the hive. They are all female and as previously mentioned, worker bees have stingers; however, they can only sting once and then they die. This is because when they sting, some of their internal organs are pulled out along with the stinger. Unlike the other bees in the hive, worker bees have stiff

hairs on their hind legs which form what we call pollen baskets. The pollen baskets allow the workers to collect pollen from the flowers they visit. Worker bees also have long proboscises. A proboscis is a long straw-like tool that bees use to suck nectar from inside flowers. Nectar is what bees use to make honey. As you can see, workers are very busy bees. They are responsible for raising and feeding the young, collecting and storing food, making honey and beeswax, and protecting the hive.

The final bee that is found in the hive is the drone. Drones are larger than workers and have rounded abdomens, huge compound eyes, and powerful wings. Drones are the DRONE male honey bees in the hive and they serve one purpose, to mate with the gueen bee, but not all drones mate. Drones that do mate, die; drones that do not mate are kicked out of the hive by the worker bees. The worker bees do this in order to conserve the food supply. Unfortunately for drones, they lack the essentials to survive.

Do you know how a bee becomes a bee?

The queen lays thousands of eggs - some fertilized and some not. Fertilized eggs develop into either queens or workers, while unfertilized eggs develop into drones. The process goes something like this: the queen bee lays an egg in the honeycomb of a beehive. In three days, the egg hatches into a **larva**. Worker bees feed the larva, and the larva spins a cocoon around itself. In about ten days, the larva turns into a **pupa**. It now has eyes, wings, and legs. It looks more like a bee. In another couple of weeks, the bee is full grown. Finally, the bee chews its way out of the honeycomb cell and becomes an adult. Time frames for hatching depend on what type of bee is being formed.

There are several insects that look like the honey bee and may be similar in color and size, but their behaviors and characteristics are quite different. Some of these insects include yellow jackets, paper wasps, bumblebees, horse and deer flies, and carpenter bees.

Though named bees, carpenter bees and bumblebees lead different lives from honey bees. The bumblebee lives in a colony that is very small and has only about four hundred bees, while the carpenter bee lives a **solitary** life. They are also both larger and have more hair than the honey bee. Horse flies and deer flies are different because they do not drink nectar, instead they drink blood from farm animals and humans, like mosquitoes do. Hornets and wasps behave differently - some drink nectar like the honey bee, while others eat bugs. Some live in large colonies and some live alone. They can sting multiple times, and are often much more aggressive than the honey bee.

It is important to understand and respect honey bees as well as all insects. It's best to leave insects alone to do their jobs - this way, you can avoid the possibility of getting bitten or stung. But as long as no bees are around, never resist the chance to smell the flowers!



LESSON A:

VOCABULARY

ab· do· men: (noun) - the hind portion of the body behind the thorax in an arthropod

col· o· ny: (noun) - a group of plants or animals that belong to one species (as of a colony of bees)

com· pound eye: - one of two large eyes on the sides of a bee's head, which allows the bee to tell the difference between brightness and darkness, movement and color

drone: (noun) - male bee whose sole purpose is to mate with the gueen bee

fer· til· ize: (verb) - to make fertile: as **a:** to cause the fertilization of; *also*: to unite with in the process of fertilization <a sperm *fertilizes* an egg>

hive: (noun) - a container for housing honey bees b: the usually aboveground nest of bees c: a colony of bees

hon· ey· bee: (noun) - a bee that produces honey and lives in colonies; especially: a European bee widely kept in hives for the honey it produces

in sect: (noun) - any of a class of arthropods (as butterflies, true bugs, two-winged flies, bees, and grasshoppers) with the body clearly divided into a head, thorax, and abdomen, with three pairs of jointed legs, and usually with one or two pairs of wings

lar· va: (noun) - a young wingless often wormlike form (as a grub or caterpillar) that hatches from the egg of many insects

nec tar: (noun) - a sweet liquid given off by plants and especially by flowers and used by bees in making honey

pollen basket: (noun) - a flat or hollow area bordered with stiff hairs on the hind leg of a bee in which it carries pollen to the hive or nest

pol· li· na· tion: (noun) - transfer of pollen from the anther to the stigma; important step in the development of seed plants

pro· bos· cis: (noun) - a long tube-shaped body part (as the sucking organ of a butterfly) in the mouth region of an invertebrate

pu· pa: (noun) - a stage of an insect (as a bee, moth, or beetle) having complete metamorphosis that occurs between the larva and the adult, is usually enclosed in a cocoon or case, and goes through changes inside by which structures of the larva are replaced by those of the adult

queen: (noun) - the fertile fully developed female of social bees, ants, and termites whose purpose is to lay eggs

sol· i· tary: (adjective) - growing or living alone: not forming part of a group or cluster

tho· rax: (noun) - the middle of the three main divisions of the body of an insect

work· er: (noun) - female member of a colony of honey bees that performs most of the work and protects the colony

KNOW - WANT - LEARN

Know – Want – Learn (KWL)

KWL is a teaching technique created by Ogle (1986) to develop independent learning.

Please complete the first two columns "K and W" before the lesson and then complete column "L" after the lesson.

K – list what you know about bees

W – list what you want to know about bees

L – list what you learned about bees

K What I know	W What I want to know	L What I learned

LESSON A:	
-----------	--

WORD MATCH

solitary

hive

g.

h.

Match the vocabulary words with the definitions below.


a.	honey bee	i.	queen bee
b.	insects	j.	worker bee
C.	thorax	k.	drone
d.	abdomen	I.	pollen baskets
e.	pollination	m.	proboscises
f.	colony	n.	compound eye



to tran	nsfer pollen from the anther to the stigma of a flower; important step in the development of seed plant
the mid	iddle of the three main divisions of the body of an insect
a conta	cainer for housing honey bees
the fen	male honey bee whose purpose is to lay eggs
a bee t	that produces honey and lives in colonies
an eye	e (as of an insect) made up of many separate visual units
а рори	ulation of plants or animals in a particular place that belong to one species
body c	f a class of arthropods (as butterflies, true bugs, two-winged flies, bees, and grasshoppers) with the clearly divided into a head, thorax, and abdomen, with three pairs of jointed legs, and usually with r two pairs of wings
one of	f the members of a colony of bees that performs most of the labor and protective duties of the colony
the hin	nd portion of the body behind the thorax in an arthropod
a flat o	or hollow area bordered with stiff hairs on the hind leg of a bee in which it carries pollen to the hive
a male	e bee (as of the honey bee) that does not have a stinger and gathers no honey
growin	ng or living alone: not forming part of a group or cluster
a long	tube-shaped body part (as the sucking organ of a butterfly) in the mouth region of an invertebrate

WHAT DO BEES DO?

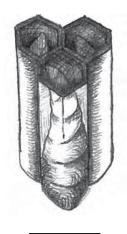
The queen, workers and drones look very different and have different jobs in the hive. Identify each bee (queen, worker or drone) in the blank below and then list their jobs.

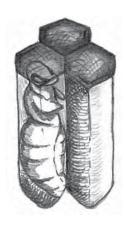


Created with Puzzlemaker on DiscoverSchool.com

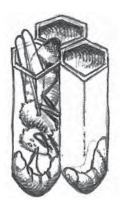
HOW BEES GROW


Put the bee life stage illustrations in order using 1-5 and then place that number in the blank by the corresponding description below.











Bee Life Cycle

- ____ Adult bee emerges from its cell
- Worker feeds hatched larva
- ___ Larva becomes pupa
- ___ Queen lays egg in wax cell
- ____ Larva reaches full growth and cells are capped over

COW DO BEES MARE HOLET? WHAT'S CLOUDE A HOLET BEE! A CHAR ALIO A FLOWER?





HOW DO BEES MAKE HONEY? WHAT'S INSIDE A HONEY BEE; A HIVE AND A FLOWER?





OVERVIEW:

Hi, Bissy Bee here. What do you think about when someone mentions

honey bees? A jar of honey, maybe. Well, let's learn just how bees make honey.

Honey has been enjoyed by people around the world for thousands of years. Honey is made when nectar, a sweet liquid produced by flowering plants, is collected and later transformed into honey by the bees. Honey bees are the only insects that produce food for people. How many of you enjoy honey? How do you use it?

Also, have you ever heard of the saying "busy as a bee?" Let's

learn where the saying comes from. During the spring and summer months a honey bee may visit thousands of flowers

searching for nectar. This behavior is called **foraging**. A flower's scent and bright colors are very important. **Do you know why they are important?** They are important because this is what initially attracts bees to them. Different kinds of flowers have different scents and will make different kinds of honey in different colors. Most bees have

a favorite scent of flower and will continue to search for that kind of flower. The nectar that bees collect from flowers is what gives honey its different colors and flavors. So

the nectar from orange blossoms will produce honey that tastes different and is a different color than honey produced from sweet clover.

Do you know how much honey the average worker bee makes in her lifetime? She

makes 1/12 of a teaspoon of honey - about the same amount as one or two teardrops. How many flowers do you think bees must visit to make a whole pound of honey? They would have to visit approximately two million flowers to make that much honey.

A hive or **beehive** is the name of the structure where honey bees live, raise their young, and make honey. Bees are very talented builders. They build

their nests by shaping beeswax into what are called honeycombs

- which are comprised of thousands of six-sided, or hexagon shaped cells.

Beeswax is not collected from plants, but is actually made by the honey bees. The wax is produced by the **wax glands**, which are located under the abdomen of the female worker bees.

BISSY'S NEWS

IN A BEES LIFETIME, SHE MAKES ONLY 1/12 OF A TEASPOON OF HONEY - ABOUT AS MUCH AS A FEW TEARDROPS.

Students will:

- ■Know that the size of a population is dependent upon the available resources within its community.
- ■Read the text and determine the main idea or essential message, identify relevant supporting details and facts, and arrange events in chronological order.
- ■Know the way that plants, animals, and protists interact.

SCEWIESE SCO

Students will learn to:

- ■Fill in a diagram of a bee
- ■Define pollination
- Explain the jobs of honey bee
- ■Name the products of the hive
- ■Identify parts of the honey bee
- ■Identify the parts of a flower

Aocvinivins

Honey Propolis Nectar Antenna Foraging Simple eyes Beehive Compound Beeswax eves Honeycomb Stinger Hexagon Calvx Wax glands Sepal Royal jelly Petals Pollen Ovary **Anthers** Filament Pollen sacs Stamen Stigma

The workers create the wax using the sugars found in the nectar they collect. Beeswax has been used for years in many products people use everyday.

For instance, when your mom or sister uses make-up, such as facial creams, lotions and lipsticks, she is using beeswax because beeswax is an ingredient in many of these products. You also use beeswax when you put ointment on a cut, when you chew gum, or eat a piece of candy. The crayons you use are also made using beeswax, and so is the polish used to clean the furniture in your house. And, beeswax is used by candle makers, and it can even be found in products used by doctors and dentists.

Now that the hive is built, the honey bees can start to fill the honeycombs with honey, baby bees and other products.

So do you want to know exactly how honey is made? As I mentioned, bees collect nectar from flowers with their proboscis and store it in their honey stomachs. Honey bees have two stomachs - their regular stomach and their honey stomach. Bees visit between 100 and 1500 flowers to collect enough nectar to fill their honey stomachs.

When honey bees return to the hive, they pass the nectar, which is 80% water, on to other worker bees who suck the nectar from the honey bee's mouth. The nectar remains in the bee's stomach for about half an hour. The bees then spread the nectar into cells throughout hive where water evaporates from it and it is comes thicker as the boos fan it with their water to the horse fan it with the horse fan it wi

hive where water evaporates from it and it becomes thicker as the bees fan it with their wings. The bees then seal off the cells of the honeycomb with a plug of wax and it remains stored until it is eaten. A colony of bees eats between 120 and 200 pounds of honey a year.

Do you know what other products are contained in a beehive? Royal jelly, produced by the bees, is the first food that queen honey

bees eat. Royal jelly is a food containing lots of proteins, vitamins, minerals, and fats. Many cosmetic companies and health food markets around the world use royal jelly to make a variety of products.

You have all probably seen **pollen** when looking at a flower. It is the yellow powder

that can get on your skin when you pick or smell a flower. Pollen is a very important item found in the hive. Pollen

comes from the flower's anthers, which are the male reproductive cells. Inside these anthers are pollen sacs that release pollen onto the outside surface of the anthers. Once the pollen is at the surface, it can be collected in the pollen baskets of the bees or other pollinators that enter the flower. Do you know what might be considered a pollinator other than a bee? Butterflies and other insects that fly from flower to flower are all pollinators. Once they go to visit another flower, the pollen on their legs from the previous flower gets spread onto the stigma, a female part of the flower, and that is how a flower gets pollinated. Pollen supplies a bee with the nutrients it needs to ensure proper health. Just as pollen is important to the health of bees, pollen can also be used as both animal and human food supplements.

Another item the hive produces is called propolis. Propolis is a sticky material that is collected by bees from tree buds and other plant parts. Beekeepers believe that the honey bees use propolis to reinforce the hive, reduce vibrations, and make the hive more secure by sealing up extra entrances so it is more difficult for pests to enter. It is also believed that honey bees will use propolis to prevent diseases in the hive. Bees

enter. It is also believed that honey bees will use propolis to prevent diseases in the hive. Bees will carry waste such as dead larvae away from the hive. Propolis and its ingredients also have a variety of health properties and have long been used in natural supplements and herbal medicines.


the

Some beekeepers even think that keeping a piece of propolis in your mouth can help cure a sore throat. It has also been used to treat skin. burns.

To better understand how all of these products are made, it helps to know more about the anatomy of honey bees and the parts of a flower.

As you have already learned, there are three

main parts that make up the body of a honey bee. Can you remember what those are? There are the head, thorax, and abdomen. On the honev bee's head there are two antennae; you have probably ABDOMEN seen these on many other insects. The antennae are what



THORAX

Now, let's discuss how honey bees see the world. Honey bees have two different sets of eyes. First they have what are called **simple** eves: these are located on the front of their head near their antennae, and have only a single lens. Our eyes also have only one lens; this is the part of the eye that allows you to focus on things at different distances. This lens does naturally what glasses or contacts do for people who cannot see clearly.

The other set of eyes that bees have are called compound. Compound eyes are the two large eyes on the sides of a bee's head. These eyes work differently

from our eyes. Com-THE EYES HAVE IT pound eyes have tiny

sensors that allow bees to tell the difference between brightness and darkness, movement and color. The honey bee's tube-like tongue called the proboscis is also located on its head.

After the head comes the thorax. Attached to their thorax, honey bees have three sets of

legs. The two hind legs are special because they have something attached to them that help them gather pollen. Can you remember what they are called? They are the pollen baskets. Pollen is stored in these baskets for transport back to the hive where it is kept for later use. They also have two sets of wings on the thorax, the forewings and the hindwings.

The last area on the honey bee is the abdomen. The **stinger** and the wax glands are

> located on the abdomens of female honey bees. The stinger allows the honey bee to defend itself and the hive. Honey bee wax glands are found under the abdomen near the rear. This is where wax is produced and secreted for the honey bees to use in forming honeycombs. Again, only female honey bees have sting-

ers and wax glands.

FLOWER POWER! The parts of a flower are equally important as the parts of a bee in understanding how pollination works. The stem supports the flower and connects other plant parts such as the leaves together. This is the part you pull when you pick a flower. The calyx is the group of leaves under the petals - each leaf of the calyx is called a **sepal**. The purpose is to protect the flower as it develops from a bud. Do you know why a flower has petals? Flowers have petals, which are often brightly colored, because they surround and protect the reproductive organs.

The large rounded bulb at the top of the flower is the stigma. The stigma pokes out from the center of the flower and is covered in a sticky substance so that when pollen grains are deposited onto the stigma by honey bees, the pollen will stick; this process is called pollination. Located at the bottom of the flower is the female reproductive part called the **ovary**. The ovary is the part of the flower that protects the ovule and once fertilized will ripen into a tasty fruit.

Located right around the stigma are the anthers and the **filaments**; these parts make up the male organs of the flower called the

stamen. The anthers are the small structures on the tops of the filaments, which are tall stalks that raise the anthers around the stigma. Inside the anthers are pollen sacs, which release the pollen to the outside of the anthers so that insects entering the flower are able to transfer pollen from the anthers to the stigma.

That's a lot of information about bees and flowers. So now, when you pick a bouquet out of your yard, or eat a piece of toast with honey on it, you can appreciate the many talents of the honey bee.





LESSON B:

VOCABULARY (PAGE 1 OF 2)

an· ten· na: (noun) - one of a pair of slender movable organs of sensation on the head of an arthropod (as an insect or a crab) that are made up of segments

an· ther: (noun) - the part of the stamen of a flower that produces and contains pollen and is usually borne on a stalk (male section of a flower)

bees· wax: (noun) a yellowish to grayish-brown moldable substance made by bees and used by them to make honeycomb

ca· lyx: (noun) - the group of leaves under the petals, each leaf of the calyx is referred to as a sepal

com· pound eye: - one of two large eyes on the sides of a bee's head, which allows the bee to tell the difference between brightness and darkness, movement and color

fil· a· ment: (noun) - the anther-bearing stalk of a plant stamen (male section of a flower)

forage: (verb) - to make a search especially for food or supplies

hexa· gon: (noun) - a polygon of six angles and six sides

hive: (noun) - a container for housing honeybees b: the usually aboveground nest of bees c: a colony of bees

hon· ey: (noun) - a thick sugary material prepared by bees from the nectar of flowers and stored by them in a honeycomb for food

hon· ey· comb: (noun) - a mass of six-sided wax cells built by honeybees in their nest to contain young bees and stores of honey

nec· tar: (noun) - a sweet liquid given off by plants and especially by flowers and used by bees in making honey

ova· ry: (noun) - the enlarged rounded lower part of the pistil of a flower in which seeds are formed (female section of a flower)

pet· al: (noun) - one of the often brightly colored modified leaves that make up the corolla of a flower

pol·len: (noun) - a mass of tiny particles in the anthers of a flower that fertilize the seeds and usually appear as fine yellow dust

pollen sac: (noun) - one of the pouches of a seed plant anther in which pollen is formed

prop· o· lis: (noun) - a sticky material that is collected by bees from tree buds and other plant parts.

LESSON B:

(PAGE 2 OF 2)

royal jelly: (noun) - a substance rich in vitamins and proteins that is secreted from glands in the head of honeybees and is fed to all very young larvae and to all maturing queen bees

se· pal: (noun) - one of the specialized leaves that form the calyx of a flower

sim· ple eye: (noun) - one of three eyes on the front of a honey bee's head, have a single lens, which allows the bee to focus on things at different distances

sta· men: (noun) - an organ of a flower that consists of an anther and a filament and produces the pollen (male section of a flower)

stig· ma: (noun) - the upper part of the pistil of a flower which receives the pollen grains and on which they start to grow (female section of a flower)

sting· er: (noun) - a sharp organ of some animals (as bees or scorpions) that is used to wound, paralyze, or kill prey or an enemy by piercing and injecting a poisonous fluid

wax gland: (noun) - group of cells in a honey bee that produces beeswax, located under the abdomen of the worker bee

KNOW - WANT - LEARN

Know – Want – Learn (KWL)

KWL is a teaching technique created by Ogle (1986) to develop independent learning.



Please complete the first two columns "K and W" before the lesson and then complete column "L" after the lesson.

- K list what you know about bees
- W list what you want to know about bees
- L list what you learned about bees

K What I know	W What I want to know	L What I learned

WORD MATCH (PAGE 1 OF 2)

- pollen basket a. b. beeswax C. nectar d. ovary royal jelly e. f. wax g. antenna h. simple i. hybrid j. stamen k. style Ι. forage
- gland m. stinger n. honeycomb 0. honey p. q. anther stigma r. proboscis S. pollen t. sepal u. petal ٧.

filament

W.

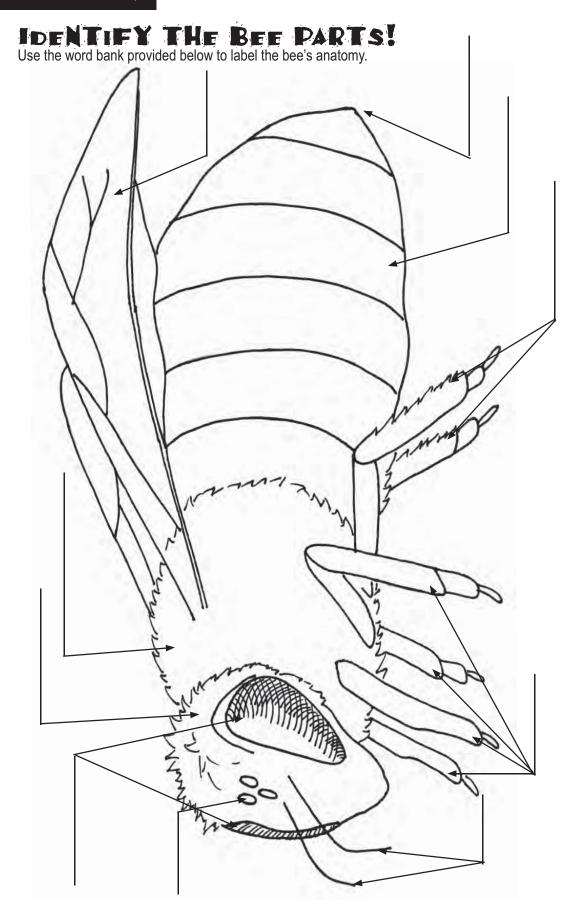


made up of segments
not compound
a long tube-shaped body part (as the sucking organ of a butterfly) in the mouth region of an invertebrate
a flat or hollow area bordered with stiff hairs on the hind leg of a bee in which it carries pollen to the hive or nest
a cell or group of cells that makes and secretes a product (as saliva, sweat, bile, or shell) for further use in or for elimination from the plant or animal body
 a sharp organ of some animals (as bees or scorpions) that is used to wound, paralyze, or kill prey or an enemy by piercing and injecting a poisonous fluid
the upper part of the pistil of a flower which receives the pollen grains and on which they start to grow
the part of the stamen of a flower that produces and contains pollen and is usually borne on a stalk
one of the often brightly colored modified leaves that make up the corolla of a flower
the filiform usually elongated part of the pistil bearing a stigma at its apex
the anther-bearing stalk of a plant stamen
the enlarged rounded lower part of the pistil of a flower in which seeds are formed

LESSON B:	
-----------	--

WORD MATCH (PAGE 2 OF 2)

one of the structures deep inside a flower that together make up the ovary of a flowering plant
a sweet liquid given off by plants and especially by the flowers and used by bees in making honey
an offspring of parents with different genes especially when of different races, breeds, species, or genera
an organ of a flower that consists of an anther and a filament and produces the pollen
a thick sugary material prepared by bees from the nectar of flowers and stored by them in a honeycomb for food
to make a search especially for food or supplies
a yellowish moldable substance produced by bees and used by them for making the honeycomb
a mass of six-sided wax cells built by honeybees in their nest to contain young bees and stores of honey
a substance rich in vitamins and proteins that is secreted from glands in the head of honeybees and is fed to all very young larvae and to all maturing queen bees
a mass of tiny particles in the anthers of a flower that fertilize the seeds and usually appear as fine yellow dust
a yellowish to grayish-brown moldable substance made by bees and used by them to make honeycomb



Word Box

Simple eyes Thorax Antenna Pollen baskets Legs

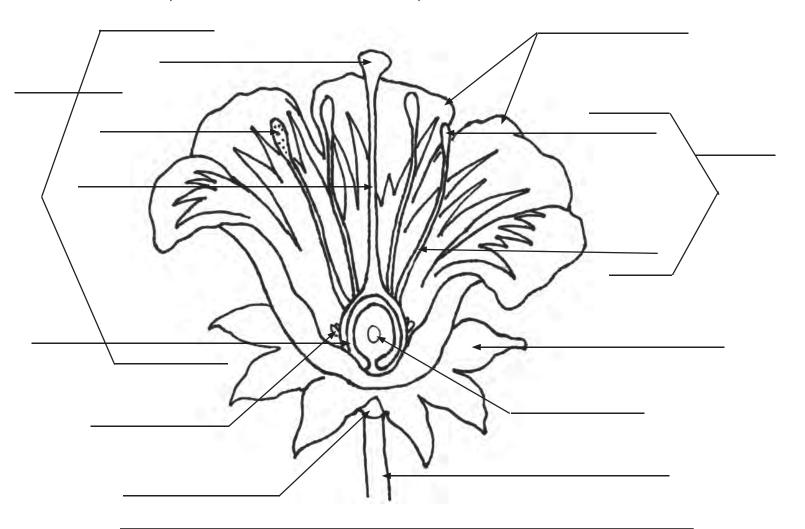
Abdomen Stinger Compund eyes Wings Head

B

Name: Date:

THE POWER OF A FLOWER!

Not only do they look pretty and smell good; but flowers also serve a very important purpose. Flowers are actually what enable a plant to reproduce. Below is a cross section of a flower. Use the word bank provided below to label the flowers different parts.



Word Box

ovule
anthers
filament
ovary
nectary

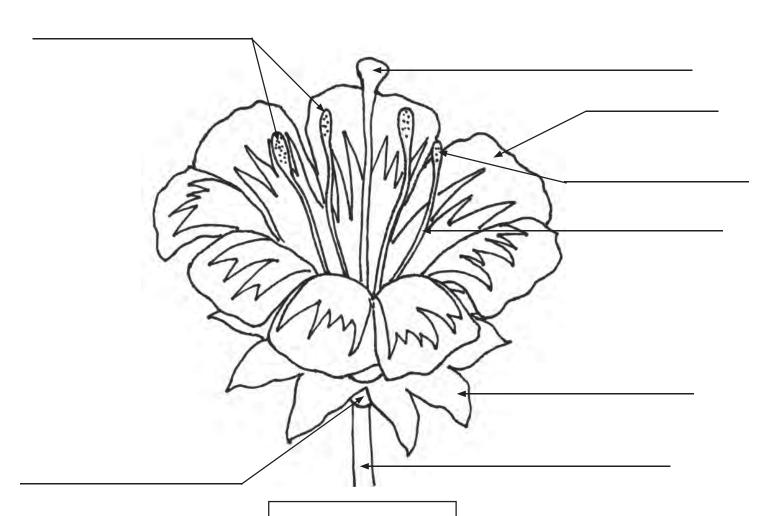
petals pollen grains
sepal
receptacle
pistil

stem
stigma
style
stamen

Name: Da	te:
----------	-----

THE POWER OF A FLOWER!

Not only do they look pretty and smell good; but flowers also serve a very important purpose. Flowers are actually what enable a plant to reproduce. Below is a cross section of a flower. Use the word bank provided below to label the flowers different parts.



Word Box

Petal

Stem

Pollen grains

Sepal

Filament

Anther


Receptical

Stigma

Name:	Date:
10.111.01	

BEE MAZE

Bissy has just returned from a wonderful garden that has many flowers. Help her communicate to the other bees how to navigate their way to the garden by finding your way through the maze to the garden.



Created with Puzzlemaker on DiscoverSchool.com



Name:	Date:
-------	-------

ACTIVATION POLLINATION!

TEACHER INFORMATION

Honey Bees are very important to plants. This is because bees are pollinators. Pollinators are animals that help plants reproduce, or make more plants, by spreading pollen from one plant to another. The bright colors and scent of flowers are what attract bees. Once a bee lands on a flower, it crawls inside to drink the nectar. Then, the pollen grains that are on the flower's anthers, stick to the bee's body. They then "comb" the pollen from their body and deposit it onto their back legs. This part of their leg is called their pollen basket.

MATERIALS:

- One copy of the honey bee drawing and one of the flower for each student
- Color pencils, crayons, or markers
- Colored chalk
- Scissors
- Q-tips or cotton balls
- Masking tape

To help students better understand how pollination works, students will act out the following activity and take turns acting as the honey bee and then the flower.


- 1) Have students color the pictures of the honey bee and flower. Remind them what colors honey bees are, and explain to them that when they color the flower, they need to make it pretty and colorful so that it will attract lots of bees.
- 2) Once they have colored both pictures, have them cut them out.
- 3) Have each student pick out one color of chalk and color the middle of their flower with it. Explain to them that the chalk will act as pollen.
- 4) Divide the class in half. Half of the class will act as the honey bees while the other half will be the flowers.
- 5) Have the students who are the flowers move to different areas of the classroom with their flowers that they have colored and have them stand still like a flower.
- 6) Use masking tape to tape the picture of the honey bee to the shirts of the students who are the bees and give them each a cotton ball or Q-tip. Explain to the students that the cotton balls or Q-tips are similar to the fine hairs found on the legs and bodies of bees. As they move from flower to flower, have them simulate gathering nectar by dabbing their Q-tip or cotton ball on a colored-flower's center and then move on to another flower and dab on that flower's center and so on. They will pick up the pollen or chalk from one flower and then transfer it to another flower. You may want to demonstrate this for the students before they begin. Have the student 'bees' move from flower to flower, visiting as many as they can in about one minute.
- 7) Once they are done, have the students look at their cotton balls and see all the different colors, as well as the centers of the flowers.
- 8) Finally, have the students switch so that those who were the honey bees can now be the flowers and those who were the flowers can now be the honey bees.

CONCLUSION:

Once the students have completed this activity have them return to their seats for a short discussion. Give students the opportunity to take turns explaining the process of pollination to the teacher or each other. Next ask the class which flower was their favorite and why? Was there one flower that more of the bees decided to go to? If so why? Also, which honey bee was the busiest bee and visited the most flowers?

ACTIVATION POLLINATION!

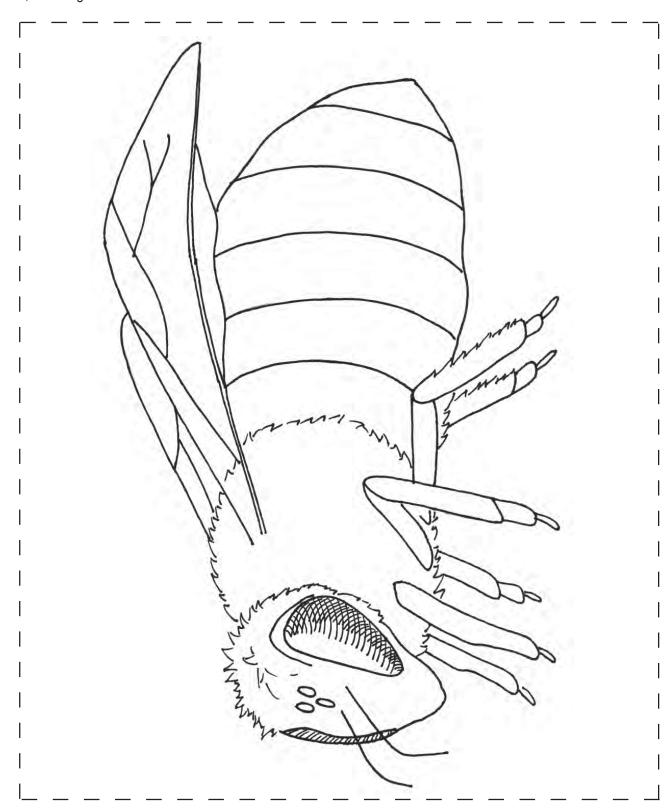
Color the flower pictured below to make it as beautiful as possible. Once you have finished coloring, cut along the dotted lines. Next, pick out one color of chalk and color the center of your flower. The chalk will represent the flower's pollen.



Name: Date:

ACTIVATION POLLINATION!

Color the honey bee pictured below. Can you remember what colors make a honey bee? After you have colored your bee, cut along the dotted lines.



WHAT BEEPS A DEERSEPER BUSY?





WHAT KEEPS A BEEKEEPER BUSY?



OVERVIEW:



Hi Kids, Bissy Bee here again. Have you ever wondered where exactly bees live?

BISSY BEE

Well, so far you have learned that bees live in hives, but where do vou find these hives? In nature. bees like to make their hives in quiet dark places where they will be protected and not be easily disturbed. That is why **feral**, or wild, honey bees often select places in the woods like old hollowed out trees. Sometimes they may even choose to establish a nest in attics or walls of houses. For honey bees, these all seem like excellent safe places to make their home. However, most people don't want bees living in their walls and they don't want to waste all the honey that is produced in these unmanaged wild hives.

That is why people interested in extracting the tasty honey out of the

hives had to design equipment and develop methods

for 'keeping' bees, or managing them. These are the people we refer to as **beekeepers**. Hundreds of years ago, beekeepers started making man-made hives, which allowed them to closely observe the bees. Now that we know more about how bees live, we can help protect them, and harvest their honey and other important products.

Honey bees live in large groups or colonies that have anywhere from 40,000 to 60,000 bees. Colonies that are looked after by beekeepers are called **managed hives**. These managed hives are kept in protective wooden boxes and placed near flowering plants and trees that the bees like, and also in locations near plenty of water. Areas like this are called bee yards or **apiaries**. The bee yards act as a safe haven where the bees can fly around and get everything they need close to their hive.

Inside the man-made bee boxes are wooden frames that are sand-wiched together. This structure allows worker bees to attach the

six-sided cells, that are formed by the wax they produce, onto the surface of the frames, creating a honeycomb.

Do you know what a six-sided geometric shape is called?

BISSY'S NEWS!

Beekeeping is considered the oldest form of agriculture, People have been keeping bees for 3000+ years!

Students will:

- ■Understand that people, alone or in groups, invent new tools to solve problems and do work that affects aspects of life outside of science.
- ■Know that a successful method to explore the natural world is to observe and record, and then analyze and communicate the results.

SCENIES EUCLO

Students will learn:

- ■The difference between feral and managed bees
- ■The basic structure of a beehive ■What beekeepers do and the
- equipment they use
- ■How beehives are moved around to help pollinate crops

Vocaculadas

Feral
Beekeeper
Managed hive
Apiary
Hexagon
Pheromone

A six-sided geometric shape is called a **hexagon**; this is the shape of the honeycomb.

Bees are very accomplished architects and they make the honeycomb a hexagon because it is the strongest and largest shape. The cells of the honeycomb are designed for storage and each houses something different. Located in the center of the honeycomb is an area reserved for the nursery, where the developing bees are kept. Here, the young



WORKER BEE FEEDING LARVA (BABY BEE)

bees are protected from dangers and changing weather conditions. Just outside the nursery is where the pollen is stored, so that the young can be easily fed. Meanwhile, honey is kept around the outer area of the honeycomb. The frames can then be carefully lifted out by the beekeepers in order to gain access to the bees without causing them harm.

For the beekeeper to do a good job, he or she

must be prepared and have the correct equipment.
The first thing a beekeeper needs is a bee suit. This suit covers his/her body and closes tightly around the wrists and ankles so that bees do not accidentally fly into the beekeeper's clothing. Next. he/she needs gloves and a veil.
The gloves help protect the beekeeper's hands as they pull

out the frames that contain the honeycomb. The veil is also very important because it covers the beekeeper's entire head so that bees cannot sting the beekeeper's face.

The next piece of important equipment that a beekeeper needs is a smoker. The smoker is a small coneshaped tool that is often made of copper. Attached to it is what is called a fire box, where



SMOKER

items such as pine straw, grass, and burlap are put to burn as fuel and produce smoke. The smoke helps calm the bees. Only a little smoke is needed to cover up the bee's alarm **pheromone**. A pheromone is a chemical odor produced by animals that triggers a response from the same species – think of it like a perfume that a human might wear to attract another human. In bees, this scent signals other bees to come to their aid with their stingers ready because they are in danger. Therefore, instead of becoming panicked, the bees relax and are less likely to sting. Once the bees are calm, the beekeeper is able to easily harvest the honey and other products from the hive.

Beekeepers have many jobs to do to keep their hives healthy. For one, in Florida they register their bees with the Florida Department of Agriculture & Consumer Services who comes out and inspects the hives for harmful pests and diseases. Another important job that beekeepers do is moving the hives around to different areas to help pollinate different crops at different times of the year. Florida beekeepers may place their managed bee colonies in orange groves, melon or blueberry fields throughout the year. And at other times, many Florida beekeepers may move their managed bee colonies temporarily to other states to pollinate crops, such as to California to help pollinate almond trees.

Beekeeping is a not an easy job, but the many benefits of producing healthy hives make the hard work worthwhile.

Next time you taste some honey, think about what you've learned about busy bees and their hardworking beekeepers.

END OF LESSON C



LESSON C:

VOCABULARY

api ary: (noun) - a place where bees are kept; especially: a collection of hives of bees kept for their honey

bee· keep· er: (noun) - a person who raises bees

fe· ral: (adjective) - having escaped from domestication and become wild

hexa· gon: (noun) - a polygon of six angles and six sides

man· age: (verb) - to make and keep under one's control: (handle)

pher· **o**· **mone**: (noun) - a chemical substance (as a scent) that is produced by an animal and serves as a signal to other individuals of the same species to engage in some kind of behavior

KNOW - WANT - LEARN

Know – Want – Learn (KWL)

KWL is a teaching technique created by Ogle (1986) to develop independent learning.

Please complete the first two columns "K and W" before the lesson and then complete column "L" after the lesson.

K – list what you know about bees

W – list what you want to know about bees

L – list what you learned about bees

K What I know	W What I want to know	L What I learned

LESSON C	
----------	--

Name: Date:	
-------------	--

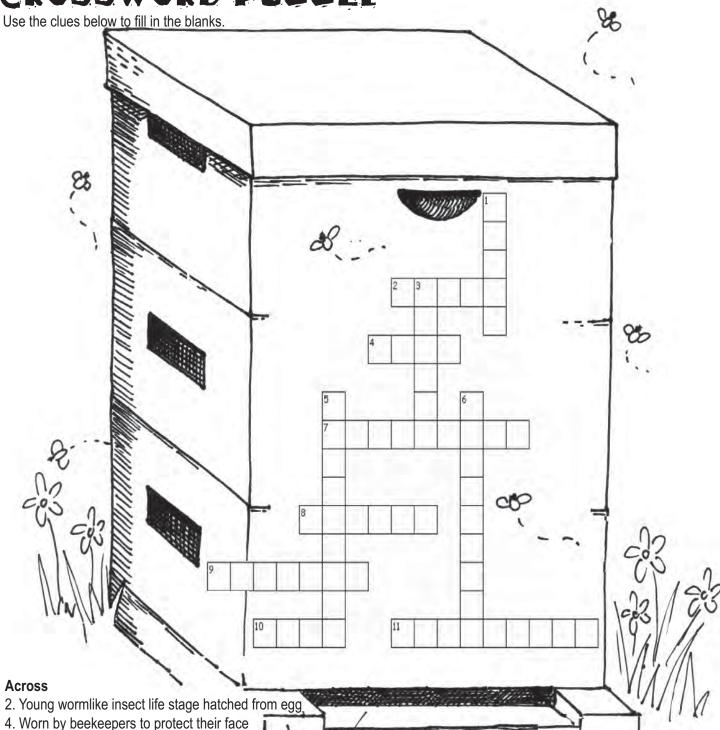
WORD MATCH

- a. honey bee
- b. manage
- c. pollinate
- d. pheromone
- e. honeycomb
- f. larva
- g. apiary
- h. hexagon
- i. hive
- j. beekeeper
- I. feral
- k. colony



a place where beehives are placed near flowers and water
a person who raises bees
a population of plants or animals in a particular place that belong to one species
having escaped from domestication and become wild
a polygon of six angles and six sides
a container for housing honey bees
a bee that produces honey and lives in colonies
a mass of six-sided wax cells built by honey bees in their nest to contain young bees and stores of honey
a young wingless often wormlike form that hatches from the egg of many insects
to make and keep under one's control
a chemical substance (as a scent) that is produced by an animal and serves as a signal to other individuals of the same species to engage in some kind of behavior (as mating)
to mark or smudge with pollen

CROSSWORD PUZZLE



- 7. Made by bees to hold honey and young
- 8. A group of honey bees is called a _
- 9. 6-sided shape of a bee's cell 10. Bees live in a
- 11. Insects that produce honey and pollinate flowers
- 1. Wild or unmanaged

Down


- 3. A place where bees and beehives are kept
- 5. Signal used by bees to alert other bees of danger
- 6. Bees _____ flowers

Created with Puzzlemaker on DiscoverSchool.com

Name:	Date:
name.	Date.

BEE MAZE

Help Bissy find her way back to the hive.



CEF AXACE OF YOUR ELYCOLLECTES LOOS: LISTELL ALD CULB





AFRICANIZED HONEY BEES BEE AWARE OF YOUR ENVIRONMENT... LOOK, LISTEN, AND RUN!



OVERVIEW:



BISSY BEE

Hi, it's me again, Bissy Bee. I've got some important information about one of my not-so-nice relatives, but don't

worry, not all bees are mean.

People are often afraid of bees. Watch your classmates next time a bee accidentally flies into the classroom. *How do they react?* Some may get scared and swat at the bee. The best way to act is to leave the bee alone. If you swat at it or try to shoo it away, it might get mad or **defensive**.

Bees use their stingers when they feel threatened or fear that their hive, or their home, is in danger. Protecting the hive is their job.

This is why only beekeepers should try to handle bees, because they know how to work with bees without hurting them and without getting hurt themselves. Beekeepers have special equipment, called bee veils or bee suits that they use to protect themselves.

Bees are **beneficial** insects, because in addition to making honey, which is used in all kinds of food and medicines, they also pollinate plants which help grow the fruit, vegetables and nuts we love to eat. When a bee lands on a flower, its legs brush against the flower's

pollen sacs, and when the bee flies away it carries the pollen stuck on its legs. When the bee lands on another flower while looking for nectar (a sugary-liquid inside the flower), the pollen that is stuck on its legs falls out onto the flower, and pollination is underway. Fruits and vegetables like watermelons, cucumbers, squash and most of our blueberries and strawberries, are all plants that are pollinated by honey bees. Pollination provided by honey bees is responsible for 1/3 of the food we eat.

Above, and in previous lessons, you learned how important honey bees are. The honey bee most often used by beekeepers in managed colonies is the European honey bee.

Now it's time to learn about a relative of the gentle European honey bee. The relative, that recently became **established** in Florida, is a very defensive or grumpy cousin of the European honey bee. It is called the African honey bee because it originated in Africa.



GRIZELDA, THE GRUMPY BEE

BISSY'S NEWS!

Honey bees fly as fast as 15 miles per hour. Track stars run about as fast.

Students will:

- ■Know that all living things must compete for earth's limited resources organisms best adapted to compete for the available resources will be successful and pass their adaptations (traits) to their offspring
- ■Understand that changes in the habitat of an organism may be beneficial or harmful
- Recognize the use of comparison and contrast in a text
- Recognize cause and effect relationships in literary texts

OCCUPATION OF THE PROPERTY OF

Students will learn to:

- Explain the importance of managed honey bees
- Describe the differences between Africanized and European honey bees
- Discuss why the statement
 "Bee Aware...Look, Listen and
 Run" is a good motto for the
 Africanized honey bee education
 program
- Explain what to do if he or she is attacked by bees

VOCADULADAS

Defensive
Beneficial
Established
Africanized honey bee
Hybrid
Swarm
Pheromone

In the 1600's, soon after our country was founded, European honey bees were brought to America from Europe by early settlers. They are the same sub-species of honey bees you see in your backyards. Fast forward 350 years to the 1950's when the African honey bee was brought from Africa to Brazil for an experiment to see how it would perform in the sub-tropical Brazilian climate. This sub-species of honey bee can work more efficiently in hotter temperatures than their European cousin. The scientists that brought the African honey bees to Brazil knew these bees were more defensive than the European honey bees, but hoped when they mated with the European bees, they would become less defensive.

What actually happened in that experiment in Brazil was that some of the African bees escaped, mated with European bees and became a **hybrid** bee, part European and part African. Now they are called **Africanized honey bees**. These Africanized honey bees spread throughout South America, into Central America, and in the 1990's they were discovered in the United States in Texas. In 2002, they were found in Florida. Now they are here to stay, and we have to learn how to live with them.

Why should we care if they are Africanized honey bees or the regular European honey bees we are used to? We should care because Africanized honey bees can be dangerous to humans and animals, and we need to learn what to do to avoid being stung. Let's discuss some of the characteristics of these different sub-species of honey bees.

To the average person, Africanized honey bees look identical to the more gentle European honey bee. Only scientists can tell the difference. One difference is the Africanized bees have slightly smaller wings than the European bee.

Other similarities include: they both produce honey; pollinate plants; **swarm**, or reproduce by moving to another location to start a new

hive; and they both have a queen, workers and drones in their hives.

Africanized honey bees swarm, or reproduce, approximately 16 times a year; while the European honey bee reproduces only two times a year. When you see many bees moving together in a swarm, they are usually looking for a new home. They are not dangerous during this time because they have not established a home yet to defend. But no matter what the bees are doing, if you see a large group of bees, always stay away from them - go inside and tell an adult what you have seen.

Africanized honey bee queens lay up to 4,000 eggs a day, while the European honey bee queens lay approximately 2,000 a day. That means there is the potential for the Africanized bees to spread more quickly.

Unlike the European honey bees who prefer to build nests in larger dry places up off the ground, the Africanized honey bees will build a nest just about anywhere – in small holes around the outside of your house, in old tires, flower pots, bird nests, water meter boxes, barbecue grills, in the ground or in hollowed-out tree trunks.

honey bees will send out a scout from the nest to investigate. If that scout stings a person or animal they perceive as a threat, they will emit a **pheromone**, or odor, that will signal its hive mates to come and attack. As many as 60,000 bees live in a nest and many of them could come out to attack.

They have been known to chase people or animals for up to a quarter of a mile which is more than the length of three football fields (mile is 5,280 feet; quarter of a mile is 1,320 feet; football field is 360 feet in length).

Because the Africanized honey bees are so defensive, they will defend their nests if they think someone or something is threatening them.

That 'someone' might be you or your family playing in the backyard or in a public park; it may be a landscaper mowing a yard; or it might be a utility worker checking the meter boxes. The Africanized honey bees also don't like loud vibrating noises like lawn mowers, leaf blowers or chain saws. They have excellent senses of sight and sound that they use to detect potential threats.


So what can you do to avoid encounters with Africanized honey bees? The Florida Department of Agriculture & Consumer Services recommends that you follow this advice: BEE AWARE OF YOUR ENVIRONMENT ... LOOK, LISTEN AND RUN.

LOOK: Tell your parents, and you can help them too, to look around your house and yard regularly to see if there are any signs of bees establishing a nest. You would see bees coming and going from a hole in your house or from a wood pile or the other items or places we talked about earlier. LISTEN: While you're looking, also listen for any buzzing that might help you see where bees or other insects might be nesting. If you see bees or other insects and it looks like they have established a nest, tell your parents or another adult to contact a licensed pest control company right away to remove the nest. Do not try to remove or disturb a nest yourself – it could be very dangerous. Your parents or teachers should not try to remove nests themselves either because of the danger.

Now, what if you get attacked by bees or other stinging insects, what do you think you should do? That's right, RUN! The best thing you can do is run as fast as you can inside your house or a building. If you can, while you're running, cover your nose and mouth, because the bees are attracted by the air that comes out of these areas. Do not jump in a pool to avoid the bees. They will just hang around and wait for you.

The Africanized honey bees will also attack animals. Protect your pets and livestock by asking your parents not to leave animals tied up in the yard. If these animals were to be attacked by bees, they would not be able to run away.

Follow the LOOK;
LISTEN AND RUN
advice. Avoid
Africanized honey



FLOOKED; FLISTENED; AND FRAN!

bees just like you do other biting and stinging insects like fire ants, yellow jackets, spiders and snakes. It doesn't mean they are bad, they just defend themselves in ways that could hurt you. Avoid them and they should leave you alone too.

Share this information with your parents and make a plan for regularly checking your house or anywhere you are outdoors for possible Africanized honey bee nesting sites.

Remember that managed honey bee colonies that are cared for by beekeepers contain more gentle bees, and they are providing the important pollination services that produce delicious fruits, vegetables and nuts. Honey bee hives managed by beekeepers can even discourage the establishment of Africanized

honey bees in an area, be-

cause when an Africanized

honey bee comes along and sees an area is already occupied by other bees, it will often just move on to another location.

So when you see those white bee boxes in fields, you'll know that busy bees are hard at work pollinating plants and making honey and other important products in their hives.

end of Lesson D



LESSON D:

VOCABULARY

Af: ri· can· ized honey bee: (noun) - a hybrid sub-species of honey bee (African and European) that is more defensive and will defend their hive in large numbers

ben· e· fi· cial: (adjective) - producing results that are good for health and happiness

de fen sive: (adjective) - serving to defend or protect

es· tab· lish· ed: (verb) - to be settled in a new area

hy· brid: (noun) - an offspring of parents with different genes especially when of different races, breeds, species, or genera

pher· **o**· **mone**: (noun) - a chemical substance (as a scent) that is produced by an animal and serves as a signal to other individuals of the same species to engage in some kind of behavior

swarm: (noun) - a group of honey bees who leave their hive to look for another location to build a new hive

Name:	Date:

KNOW - WANT - LEARN

Know – Want – Learn (KWL)

KWL is a teaching technique created by Ogle (1986) to develop independent learning.



Please complete the first two columns "K and W" before the lesson and then complete column "L" after the lesson.

K – list what you know about bees

W – list what you want to know about bees

L – list what you learned about bees

K What I know	W What I want to know	L What I learned

Name:	Date:

WHERE BEES MIGHT BE

Africanized honey bees are not very picky when it comes to selecting a nesting site. Below is an illustration that contains some of the places bees might chose to make their home. List as many places as you can find in the picture below where bees may make their homes.

1.	8
2	9
3	10
4	11


5. _____ 12. _____ 13.

7. ______ 14.



WHAT IS NOT A HONEY BEE?

Cut out the flash cards along the dotted lines. Use cards to memorize each insect's name and description.



LES	SON	D:
-----	-----	----

Name: Da	te:
----------	-----

WHAT IS NOT A HONEY BEE?

Cut out the flash cards along the dotted lines. Use cards to memorize each insect's name and description.

vellow jacket - social wasp, bumble bee - found worldblack bands on yellow abdomen, build exposed nests or underground nests, will sting to defend their nest, can sting multiple times

wide, large and hairy, usually black with wide yellow bands, build nests in the ground or in abandoned bird nests, live in organized groups with queens, workers and drones

carpenter bee - resemble bumble bees in size and color, but do not have hair on their abdomen and appear shiny, make nests in wooden structures or tree limbs, females rare-Iy bite and male (non-stinging)may fly at anyone who approaches their nest

horse fly - range in size, iridescent eyes, strong fliers, usually found in wooded wet areas, may cary animal diseases, females bite may be painful

deer flies - similar to horse fly, but smaller and different wings

vellow fly - looks like a deer fly, clear wings, bright blue-green eyes, black fore-wings and others are yellow, yellow abdomen, black hair on the sides with a yellow hair stripe down the insects middle, females bite while males gather pollen and feed on nectar

paper wasp - construct nests out of paper type material, I black, brown or red in color with yellow markings, live in a colony, feed on

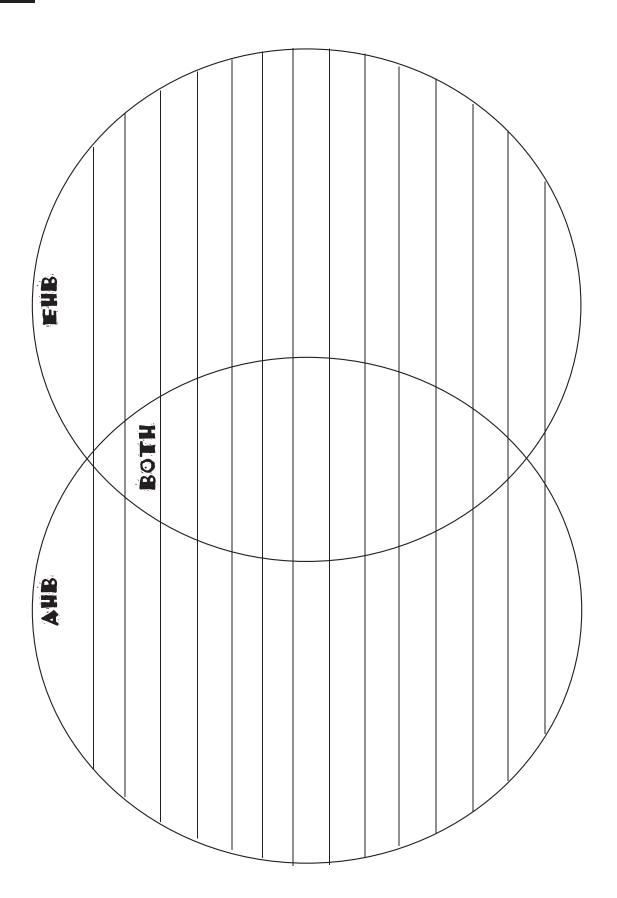
leaf cutter bee - native pollinator, black in color, about the size of a honey bee, females carry pollen on their abdomens, make nests out of cut leaves, solitary bee

baldface hornet - type of yellow jacket, black with white head, make large aerial nest, may sting multiple times, eat insects attracted to sugar - plants or sweet food items

larra wasp - solitary wasp, not aggressive, parasatoid to the mole cricket, black with red abdomen, silver marking on the head, feeds on many types of flowers

COMPARE AND CONTRAST

Use the Venn diagram below to compare and contrast the similarities and differences between Africanized honey bees and European honey bees. Fill in the section labeled AHB with everything that makes Africanized honey bees different from European honey bees, then do the same for the other side labeled EHB. In the middle section where the circles overlap, fill in the similarities between the two kinds of honey bees.



LESSON	
	` `

Name: Date:

WORD MATCH

- a. honey bee
- b. pollen sac
- c. pheromone
- d. insect
- e. beekeeper
- f. nectar
- g. hive
- h. pollinate
- i. beneficial
- j. hybrid
- k. defensive



 _ a person who raises bees
 producing results that are good for health and happiness
 resisting or preventing attack
 _ a container for housing honeybees
 _ a bee that produces honey and lives in colonies
 an offspring of parents with different genes especially when of different races, breeds, species, or genera
 any of a class of arthropods with the body clearly divided into a head, thorax, and abdomen, with three pairs of jointed legs, and usually with one or two pairs of wings
 a sweet liquid given off by plants and especially by the flowers and used by bees in making honey
 one of the pouches of a seed plant anther in which pollen is formed
 to mark or smudge with pollen
 a chemical substance (as a scent) that is produced by an animal and serves as a signal to other individuals of the same species to engage in some kind of behavior (as mating)



Post Office Box 147100 Gainesville, Florida 32614-7100

> 1911 S.W. 34TH STREET GAINESVILLE, FLORIDA 32608

FLORIDA DEPARTMENT OF AGRICULTURE AND CONSUMER SERVICES COMMISSIONER ADAM H. PUTNAM

Dear Parent or Guardian:

Your child participated in a Florida Department of Agriculture and Consumer Services' curriculum, "What's the buzz on bees." The lessons covered the biology of honey bees and flowers, the history of bees in the US, and the important role bees play in agriculture. One section of the material covers a species of honey bee called Africanized honey bees. These honey bees are more defensive than the average honey bee in Florida. It is important for your family to learn about Africanized honey bees because they are now established in our state. These bees have already caused problems for Florida residents because they can nest in unusual places around your house and yard, and can sting in larger numbers when they feel their hive is threatened.

Africanized honey bee facts

- Look similar to the more common gentle European honey bees
- Defend their homes or hives if they feel threatened
- Pollinate, but not as well as European honey bees
- Can cause harm like many other Florida insects, such as fire ants and yellow jacket wasps

Since it is hard to tell bees apart, the Florida Department of Agriculture and Consumer Services wants you to **Bee Aware of your Environment ... Look, Listen and Run.**

Look, Listen

- The most important thing you can do is be aware of your surroundings
- Stay alert when working or playing in your yard or in natural areas
- Look for bees before you or your family use power tools or lawn mowers
- Be careful around possible nesting sites such as wood piles, bird houses, flower pots, and barbecue grills
- Walk away and stay away if you see an insect nest or a swarm of bees

Run

- Run away and get inside a house or building; bees will chase people and animals up to 1/4 mile
- Call a licensed pest control operator to remove nest, do not attempt to remove it yourself
- If stung, remove stinger by scraping it out with a fingernail or card squeezing the stinger will inject more venom
- If you are stung and have a reaction, call for medical help
- Respect all bees and insects



Another important thing to do to protect your family is bee proofing your home. Remove places where bees could build a nest.

Bee proofing your home

- Seal any cracks or holes in your home that are over 1/8 inch
- Put fine gauge screen over open areas
- Remove anything that could be a potential nesting site empty flower pots, old tires, grills
- Inspect around your home often to make sure no bees have built nests, bees can build nests very quickly and in Florida, they are active most of the year
- If you see a nest, call a licensed pest control operator, do not attempt to remove it yourself




Please review this information with your family. Remember, Bee Aware of Your Environment ... Look, Listen and Run. Visit www.FreshFromFlorida.com or contact our helpline at 1-888-397-1517 for more information.

Sincerely,

ADAM H. PUTNAM COMMISSIONER

Richard Gaskalla Division Director

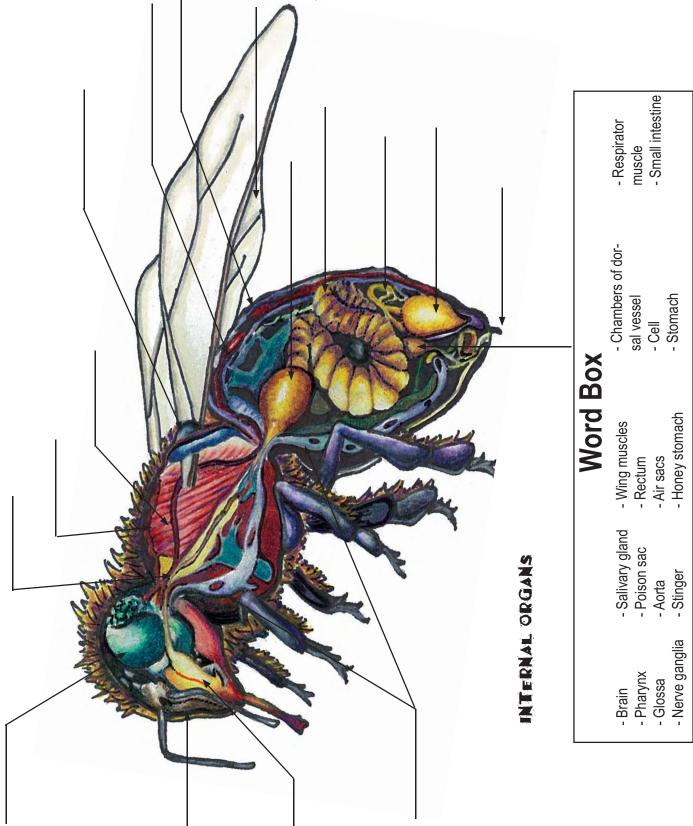
COLUS ACTIVITUS



Florida Protection through Detection
Florida Department of Agriculture & Consumer Services

IDENTIFY THE BEE PARTS! (PAGE 1 OF 2)

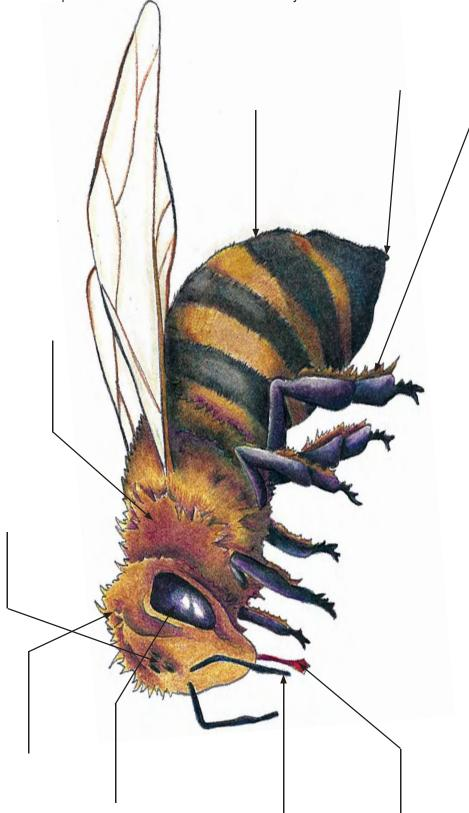
Use the word box below to label the bee's internal anatomy.



BONUS ACTIVITY:

Name: Date:_

IDENTIFY THE BEE PARTS! (PAGE 2 OF 2) Use the word bank provided below to label the bee's anatomy.



Simple eyes

Pollen baskets Proboscis Head Compound eyes

Word Box

Thorax Abdomen Antenna Stinger

EXTERNAL

BONUS ACYTIVITY:

Name: Date:

BISSY BEE TRIVIA

Answer the questions below for extra bee knowledge.

Where is honey stored by bees?

When a worker bee finds a good source of food, how does she tell the hive?

Why are honey bees called social insects?

How many times can a worker honey bee use its stinger?

What is the male part of the flower called where the pollen is developed and contained?

What foods use honey as an ingredient? Name one.

Where are bees and beehives kept?

What are two important jobs of honey bees?

If you are outside and hear buzzing of bees, what do you do?

How should you remove a stinger?

Name at least three jobs of a worker bee.

How many sides do a cell of a honeycomb have?

What are some products of the hive?

What attracts bees?

What kind of animal is a honey bee?

How many kinds of insects are there?

What insects are usually mistaken for bees?

What is the largest honey bee? Is it the worker, drone or queen?



Name: Date:

HELP BISSY AND GRIZELDA


FIGURE OUT THEIR DIFFERENCES (PAGE 1 OF 2)

Use the following information about European honey bees and Africanized honey bees to answer these math questions.

INFORMATION

Maximum number of eggs laid daily by the queen:

European Bees 2,000 eggs Africanized Bees 4,000 eggs



Average number of days a worker bee needs to complete all developmental stages from egg to adult:

European Bees 20 days Africanized Bees 19 days

Average length of time worker bees live during the spring and summer:

European Bees 42 days Africanized Bees 24 days

Average length of time worker bees live during the winter:

European Bees 135 days Africanized Bees 90 days

QUESTIONS:

How long would it take for a colony of Africanized honey bees to lay 10,000 eggs?

How long would it take for a colony of European honey bees to lay 10,000 eggs?

What is the maximum number of eggs that one European honey bee queen can produce in a year?

What is the maximum number of eggs that one Africanized honey bee queen can produce in a year?



HELP BISSY AND GRIZELDA

FIGURE OUT THEIR DIFFERENCES (PAGE 2 OF 2)
How much longer does a European woker honey bee live compared to an Africanized worker honey bee worker during the spring and summer?
How much longer does a European woker honey bee live compared to an Africanized worker honey bee worker during the winter?
How many days does an Africanized honey bee live from egg hatching to the end of adulthood in the summer? In the winter?
The maximum number of worker bees in a well-managed hive is about 60,000. How many days would it take for a European honey bee queen to lay that many eggs?
If Africanized honey bees migrate 200 miles northward in an average year, how long will it take the AHB to migrate a. 2,750 miles? b. 3,020 miles? c. 5,114 miles?

Question Source: Africanized Honey Bees on the Move Lesson Plans The University of Arizona Africanized Honey Bee Education Project - http://cals.arizona.edu/pubs/insects/ahb/act12.html

BONUS ACVTIVITY:

MAKE YOUR OWN BISSY BEE (PAGE 1 OF 3)

TEACHER'S INSTRUCTIONS:

To help gain a better understanding of the anatomy of a honey bee and to further discussions about the importance of honey bees, have students construct their own Bissy Bee using the homemade clay recipe attached to this activity.

MATERIALS:

- Homemade clay
- Black pipe cleaners
- Scissors
- Wax paper
- Yellow and black acrylic craft paint
- Wire
- Paint brushes
- Drinking straws
- · Fishing line or string
- Glue
- Pencils or pens
- Water jars
- Paper plates
- Paper towels
- Hot glue gun and glue sticks (for teacher)
- Clear acrylic sealer spray (optional)



Clay honey bee - approximate size 6" long

CONSTRUCTION STEPS:

- 1. The night before, follow the attached recipe to make the clay for your students' honey bees. Once you have made the clay, store it in a zip lock bag. This will keep for a few days before it starts to dry out. To save time, divide the clay up ahead of time and put an equal amount in each bag.
- 2. Once the students have received their clay, have them start to make the three different sections of the bee (the head, thorax, and abdomen).
- 3. Once they have done this, help them insert the drinking straw through the bee. First start with the head and slowly move through the rest of the body. This will help hold the bee together. The straw should not be visible when you are done and may have to be trimmed depending on the size of the bees.
- 4. After the straw has been inserted, use another straw to poke six holes, three on each side of the thorax, so that pipe cleaners can be inserted later for legs. And for the *piece de resistance*, the stinger, have them poke a hole at the back tip of the bee for the insertion of a small piece of pipe cleaner. Discuss with the class that Bissy is a worker bee, and remind them that worker bees are female who have stingers, while the made drones do not.

BONUS ACYTIVITY:

MAKE YOUR OWN BISSY BEE (PAGE 2 OF 3)

- 5. A small paperclip can also be inserted into the bee's thorax, leaving just the loop exposed. This will allow students to tie string or fishing line to the loop so that their bees can be suspended for display. Next, two small pieces of wire or pipe cleaners can be inserted into the head to represent the bee's antennae.
- 6. Now that these first steps are done, leave the clay honey bees out to dry for several days. Depending on the size, it can take a matter of days. To speed up the drying process, flip the figures over after a day so that the bottom can dry. Once the honey bees are completely dry they will be quite hard and students may begin painting.
- 7. As students begin painting their bees, remind students how honey bees look by showing them pictures. Another good option is to make a model honey bee before the activity so that students can refer to it as an example. Paper plates may be used as palettes they help keep the two colors separate. Once students have painted the body, they will need to paint the honey bee's two sets of eyes. Remember that they have two large compound eyes and three tiny simple eyes. Once painted, leave the bees out to dry, and then later have the students paint the underside of them since all sides will be visible. Because acrylic craft paint is being used, it should be dry to the touch in a few hours. This process can be sped up by placing a fan in front of the figures.
- 8. While the paint is drying, give each student a piece of wax paper so that they can make wings. Have the students fold the piece in half and draw a wing on it with pencil. To simplify this, teachers can make a pattern for students to trace. Then once the wing has been drawn, cut the wing out with scissors. Having folded the wax paper in half, students should now have a pair of matching wings. Next use a pencil or pen to draw on the wax paper to create the sections on the wings.
- 9. Now that their honey bees have wings, pass out pipe cleaners for students to use as legs and the stinger. The pipe cleaners will need to be cut down to the right size or they can be pre-measured.
- 10. After the bees are completely dry, have the students put a drop of glue in each hole along the side of the bee and back of the bee and insert the pipe cleaner legs and stinger. Next place two drops of glue on the back of the thorax to attach the bee's wings. In case the glue isn't sticking well, teachers can attach these parts quickly using a hot glue gun. Now students have a realistic 3-dimensional model of a honey bee.

CONCLUSION:

Once the students have finished making their honey bees, have them identify the honey bees' body parts. Also, provide a copy of the clay recipe for students to take home so that they can try making more clay at home with an adult. Teachers should also consider displaying the model bees in their classrooms for the students to enjoy as they continue to learn about honey bees.

BONUS ACVTIVITY:

MAKE YOUR OWN BISSY BEE (PAGE 3 OF 3)

HOMEMADE CLAY RECIPE

INGREDIENTS:

- 2 cups salt
- 2/3 cups water
- Saucepan
- 1 cup cornstarch
- ½ cup cold water


DIRECTIONS:

- 1. Stir salt and water into a saucepan over heat for 4-5 minutes.
- 2. Remove from heat and add cornstarch and cold water.
- 3. Stir mixture until smooth and then return to heat and cook until mixture thickens.
- 4. Allow the clay to cool. Now the clay is ready to be used.
- 5. Once the desired shape has been made, leave the clay object out to dry.
- 6. After the clay shape is completely dry, it may be decorated as desired.
- 7. Once done, finish it with a clear acrylic spray if desired. This will help protect it so that it may last longer. All unused clay may be stored in a zip lock plastic bag or Tupperware container for a few days.

Yields 3 large honey bees

APPELIDICIES

Glossary
Additional Teacher Resources
Information Sources
Activity Answer Sheets



Florida Protection through Detection
Florida Department of Agriculture & Consumer Services

VOCABULARY

GLOSSARY OF TERMS (PAGE 1 OF 3)

ab· do· men: (noun) - the hind portion of the body behind the thorax in an arthropod (1)

Af· ri· can· ized honey bee: (noun) - a hybrid species of honey bee (African and European) that is more defensive and will defend their hive in large numbers

an· ten· na: (noun) - one of a pair of slender movable organs of sensation on the head of an arthropod (as an insect or a crab) that are made up of segments (1)

an· ther: (noun) - the part of the stamen of a flower that produces and contains pollen and is usually borne on a stalk (male section of a flower)

api· ary: (noun) - a place where bees are kept; especially: a collection of hives of bees kept for their honey (2)

bee· keep· er: (noun) - a person who raises bees (2)

bees· wax: (noun) a yellowish to grayish-brown moldable substance made by bees and used by them to make honeycomb ⁽³⁾

ben· e· fi· cial: (adjective) - producing results that are good for health and happiness (1)

ca· lyx: (noun) - the group of leaves under the petals, each leaf of the calyx is referred to as a sepal (3)

col· o· ny: (noun) - a group of plant or animals that belong to one species (as of a colony of bees) (3)

com· pound eye: - one of two large eyes on the sides of a bee's head, which allows the bee to tell the difference between brightness and darkness, movement and color (3)

de· fen· sive: (adjective) - serving to defend or protect (2)

drone: (noun) - male bee whose sole purpose is to mate with the queen bee (3)

es· tab· lish· ed: (verb) - to be settled in a new area (3)

fe· ral: (adjective) - having escaped from domestication and become wild (1)

fer· til· ize: (verb) - to make fertile: as **a**: to cause the fertilization of; *also*: to unite with in the process of fertilization <a sperm *fertilizes* an egg> (1)

fil· a· ment: (noun) - the anther-bearing stalk of a plant stamen (1) (male section of a flower)

forage: (verb) - to make a search especially for food or supplies (1)

hexa· gon: (noun) - a polygon of six angles and six sides (2)

VOCABULARY

(PAGE 2 OF 3)

hive: (noun) - a container for housing honeybees b: the usually aboveground nest of bees c: a colony of bees

hon· ey: (noun) - a thick sugary material prepared by bees from the nectar of flowers and stored by them in a honeycomb for food (1)

hon· ey· bee: (noun) - a bee that produces honey and lives in colonies; especially: a European bee widely kept in hives for the honey it produces (1)

hon· ey· comb: (noun) - a mass of six-sided wax cells built by honeybees in their nest to contain young bees and stores of honey (1)

hy· brid: (noun) - an offspring of parents with different genes especially when of different races, breeds, species, or genera (1)

in· sect: (noun) - any of a class of arthropods (as butterflies, true bugs, two-winged flies, bees, and grasshoppers) with the body clearly divided into a head, thorax, and abdomen, with three pairs of jointed legs, and usually with one or two pairs of wings (1)

lar· va: (noun) - a young wingless often wormlike form (as a grub or caterpillar) that hatches from the egg of many insects (1)

man· age: (verb) - to make and keep under one's control: (handle) (1)

nec· tar: (noun) - a sweet liquid given off by plants and especially by flowers and used by bees in making honey (1)

ova· ry: (noun) - the enlarged rounded lower part of the pistil of a flower in which seeds are formed (1) (female section of a flower)

pet· al: (noun) - one of the often brightly colored modified leaves that make up the corolla of a flower (1)

pher· o· mone: (noun) - a chemical substance (as a scent) that is produced by an animal and serves as a signal to other individuals of the same species to engage in some kind of behavior (1)

pol·len: (noun) - a mass of tiny particles in the anthers of a flower that fertilize the seeds and usually appear as fine yellow dust (1)

pollen basket: (noun) - a flat or hollow area bordered with stiff hairs on the hind leg of a bee in which it carries pollen to the hive or nest ⁽¹⁾

pollen sac: (noun) - one of the pouches of a seed plant anther in which pollen is formed (2)

pol· li· nate: (verb) – to mark or smudge with pollen (2)

pol·li·na·tion: (noun) - transfer of pollen from the anther to the stigma; important step in the development of seed plants (3)

VOCABULARY

(PAGE 3 OF 3)

pro· bos· cis: (noun) - a long tube-shaped bodily part (as the sucking organ of a butterfly) in the mouth region of an invertebrate (1)

prop· o· lis: (noun) - a sticky material that is collected by bees from tree buds and other plant parts. (3)

pu· pa: (noun) - a stage of an insect (as a bee, moth, or beetle) having complete metamorphosis that occurs between the larva and the adult, is usually enclosed in a cocoon or case, and goes through changes inside by which structures of the larva are replaced by those of the adult (1)

queen: (noun) - the fertile fully developed female of social bees, ants, and termites whose purpose is to lay eggs (1)

royal jelly: (noun) - a substance rich in vitamins and proteins that is secreted from glands in the head of honeybees and is fed to all very young larvae and to all maturing queen bees ⁽¹⁾

se· pal: (noun) - one of the specialized leaves that form the calyx of a flower (1)

sim· ple eye: (noun) - one of three eyes on the front of a honey bee's head, have a single lens, which allows the bee to focus on things at different distances (3)

sol· i· tary: (adjective) - growing or living alone: not forming part of a group or cluster (1)

sta· men: (noun) - an organ of a flower that consists of an anther and a filament and produces the pollen ⁽¹⁾ (male section of a flower)

stig· ma: (noun) - the upper part of the pistil of a flower which receives the pollen grains and on which they start to grow (female section of a flower)

sting· er: (noun) - a sharp organ of some animals (as bees or scorpions) that is used to wound, paralyze, or kill prey or an enemy by piercing and injecting a poisonous fluid ⁽¹⁾

style: (noun) - the extended part of the pistil with a stigma at its top (3)

swarm: (noun) - a group of honey bees who leave their hive to look for another location to build a new hive (3)

tho· rax: (noun) - the middle of the three main divisions of the body of an insect (1)

wax gland: (noun) - group of cells in a honey bee that produces beeswax, located under the abdomen of the worker bee (3)

work· er: (noun) - female member of a colony of honey bees that performs most of the work and protects the colony (3)

Credits:

- (1) By permission. From the Merriam-Webster's Word Central Student Dictionary ©2007 by Merriam-Webster, Incorporated (www.WordCentral.com).
- (2) By permission. From the Merriam-Webster Online Dictionary ©2007 by Merriam-Webster, Incorporated (www.Merriam-Webster.com).
- (3) Florida Department of Agriculture and Consumer Services Division of Plant Industry

WANT MORE INFORMATION?

Additional Resources

Florida Department of Agriculture and Consumer Services Division of Plant Industry www.FreshFromFlorida.com/pi 1-888-397-1517

Africanized Honey Bee Information Web site: http://www.FreshFromFlorida.com/pi/plantinsp/ahb.html Brochures - Africanized Honey Bee (Spanish and English) Bookmark - What is not a bee / Bee Aware of Your Environment DVD - Africanized Honey Bees in Florida

Other Plant and Pest Information

Information on a plant and pest diseases, native plants, and exotic and invasive species.

Subject matter experts in plant pathology, entomology, and plant and apiary inspection and botany.

Home to the Florida State Collection of Arthropods, and collection of over 8.5 million pinned insects, is one of the largest in the country. The collection is open for school tours.

Coloring Book Downloads

Wildflower - http://www.FreshFromFlorida.com/pi/images/wildflowercolorbook.pdf Insect - http://www.FreshFromFlorida.com/pi/images/insectcoloringbook1.pdf

FDACS Kids' Corner Web page http://FreshFromFlorida.com/kids.html

University of Florida www.ufl.edu

African Honey Bee Extension and Education Program (AFBEE)

htpp://afbee.ifas.ufl.edu

Florida Agriculture in the Classroom http://flagintheclassroom.org/



INFORMATION SOURCES

Pettis, Dr. Jeff S. "Africanized Honey Bees: What Children Should Know," Texas A&M University, Texas Agricultural Extension Service, and USDA.

Shannon, David A., April Court Apiary, 24 May 2006 < www.aprilcourtapiary.co.uk>

Koday, "Honey Bee Fact Page." Koday's Kids. 8 May 2006 www.ivyhall.district96.k12.il.us/4th/kkhp/1insects/honbeefax.html

"Propolis." Wikipedia. 29 May 2006 http://en.wikipedia.org/wiki/Propolis



"Honey Bees." Beebook. 2006. USDA Agricultural Research Service. 7 June 2006 http://gears.tucson.ars.ag.gov/beebook/sec1/sec1.html


"Africanized Honey Bees on the Move: Lesson Plans." Gibson, Roberta and Janet Mitchell. The University of Arizona Research Project. U of Arizona. 2 May 2006 http://ag.arizona.edu/pubs/insects.ahb/act25a.gif

Merriam-Webster's Student Dictionary copyright 2007 by Merriam Webster, Incorporated <www.wordcentral.com>

Merriam-Webster Online Dictonary copyright 2007 by Merriam-Webster, Incoporated <www.merriam-webster.com>

Puzzlemaker. <www.DiscoverSchool.com>

Activity Sheet 12 Africanized Honey Bees on the Move Lesson Plan. University of Arizona Africanized Honey Bee Education Project. http://cals.arizona.edu/pubs/insects/ahb/act12.html





WHAT DO BEES DO?

Queen

fed with a diet of royal honey

can use stinger multiple times

can produce over 2,000 eggs per

lays eggs

largest bee

only one per hive

shiny thorax

LESSON A:

The queen, workers and drones look very different and have different jobs in the hive. Identify each bee (queen, worker or drone) in the blank below and then list their jobs.

male

fertilized eggs

does not have a stinger

cannot feed himself

large compound eyes

nates with the queen to produce

cannot survive without the colony

WORD MATCH

Match the vocabulary words with the definitions below.

a.	honey bee	i.	queen bee
b.	insects	j.	worker bee
C.	thorax	k.	drone
d	ahdomen	1.	pollen basi

pollination m. nrohoscises compound eye colony n. solitary



e to transfer pollen from the anther to the stigma of a flower; important step in the development of seed plants

c the middle of the three main divisions of the body of an insect

h a container for housing honey bees

hive

__i__ the female honey bee whose purpose is to lay eggs

a a bee that produces honey and lives in colonies

n an eye (as of an insect) made up of many separate visual units

__f__ a population of plants or animals in a particular place that belong to one species

b any of a class of arthropods (as butterflies, true bugs, two-winged flies, bees, and grasshoppers) with the body clearly divided into a head, thorax, and abdomen, with three pairs of jointed legs, and usually with one or two pairs of wings

i one of the members of a colony of bees that performs most of the labor and protective duties of the colony

d the hind portion of the body behind the thorax in an arthropod

____ a flat or hollow area bordered with stiff hairs on the hind leg of a bee in which it carries pollen to the hive or nest

k a male bee (as of the honey bee) that does not have a stinger and gathers no honey

__q__ growing or living alone : not forming part of a group or cluster

WHAT'S THE BUZZ ON BEES

LESSON A:

m a long tube-shaped body part (as the sucking organ of a butterfly) in the mouth region of an invertebrate

WHAT'S THE BUZZ ON BEES

HOW BEES GROW



Name:_

gathers pollen and nectar

can use stinger only once

simple and compund eves

makes up the largest part of the

tends to the baby bees (larvae)

cleans the hive

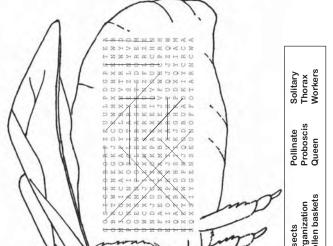
builds the hive

cleans the hive

FDACS - DIVISION OF PLANT INDUSTRY

Date:_

FDACS - DIVISION OF PLANT INDUSTRY



Insects Organization Pollen baskets Now you know more about honey bees and why they are pee Drones Hive Honey b Find and circle the vocabulary words Abdomen Colonies Compound Eyes Created with Puzzlemaker on hidden within the bee. important.

Put the bee life stage illustrations in order using 1-5 and then place that number in the blank by the corresponding description below.



Bee Life Cycle

5 Adult bee emerges from its cell

2 Worker feeds hatched larva

4 Larva becomes pupa

1 Queen lays egg in wax cell

3 Larva reaches full growth and cells are capped over

MORE THAN HONEY!

stamen

style

forage

WORD MATCH

a.	pollen basket	m.	gland
b.	beeswax	n.	stinger
C.	nectar	0.	honeycomb
d.	ovary	p.	honey
e.	royal jelly	q.	anther
f.	wax	r.	stigma
g.	antenna	S.	proboscis
h.	simple	t.	pollen
i.	hybrid	u.	sepal



one of a pair of slender movable organs of sensation on the head of an arthropod (as an insect or a crab) that are made up of segments

h not compound

s a long tube-shaped body part (as the sucking organ of a butterfly) in the mouth region of an invertebrate

petal

filament

a a flat or hollow area bordered with stiff hairs on the hind leg of a bee in which it carries pollen to the hive or nest

m a cell or group of cells that makes and secretes a product (as saliva, sweat, bile, or shell) for further use in or for elimination from the plant or animal body

n a sharp organ of some animals (as bees or scorpions) that is used to wound, paralyze, or kill prey or an enemy by piercing and injecting a poisonous fluid

r the upper part of the pistil of a flower which receives the pollen grains and on which they start to grow

α the part of the stamen of a flower that produces and contains pollen and is usually borne on a stalk

v one of the often brightly colored modified leaves that make up the corolla of a flower

_k _ the filiform usually elongated part of the pistil bearing a stigma at its apex

w the anther-bearing stalk of a plant stamen

_d__ the enlarged rounded lower part of the pistil of a flower in which seeds are formed

WORD MATCH

_q__ one of the structures deep inside a flower that together make up the ovary of a flowering plant

c a sweet liquid given off by plants and especially by the flowers and used by bees in making honey

i an offspring of parents with different genes especially when of different races, breeds, species, or genera

i an organ of a flower that consists of an anther and a filament and produces the pollen

p a thick sugary material prepared by bees from the nectar of flowers and stored by them in a honeycomb for food

I to make a search especially for food or supplies

<u>f</u> a yellowish moldable substance produced by bees and used by them for making the honeycomb

o_a mass of six-sided wax cells built by honeybees in their nest to contain young bees and stores of honey

e a substance rich in vitamins and proteins that is secreted from glands in the head of honeybees and is fed to all very young larvae and to all maturing queen bees

t a mass of tiny particles in the anthers of a flower that fertilize the seeds and usually appear as fine yellow dust

b a yellowish to grayish-brown moldable substance made by bees and used by them to make honeycomb

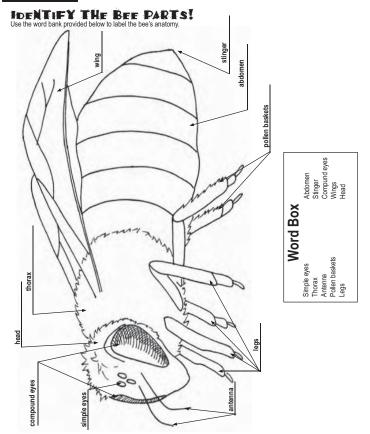
WHAT'S THE BUZZ ON BEES

FDACS - DIVISION OF PLANT INDUSTRY

WHAT'S THE BUZZ ON BEES

FDACS - DIVISION OF PLANT INDUSTRY

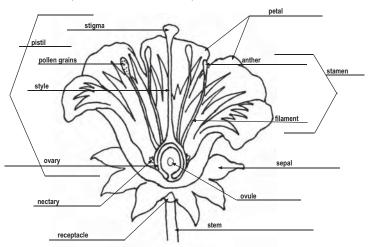
LESSON B:



LESSON B:

THE DOWER OF A FLOWER!

Not only do they look pretty and smell good; but flowers also serve a very important purpose Flowers are actually what enable a plant to reproduce. Below is a cross section of a flower. Use the word bank provided below to label the flowers different parts.



Word Box		
ovule anthers filament ovary nectary	petals pollen grains sepal receptacle pistil	stem stigma style stamen

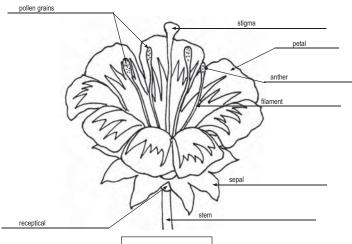
WHAT'S THE BUZZ ON BEES

LESSON B:

Name:	Date:
name.	Date.

THE POWER OF A FLOWER!

Not only do they look pretty and smell good; but flowers also serve a very important purpose. Flowers are actually what enable a plant to reproduce. Below is a cross section of a flower. Use the word bank provided below to label the flowers different parts.



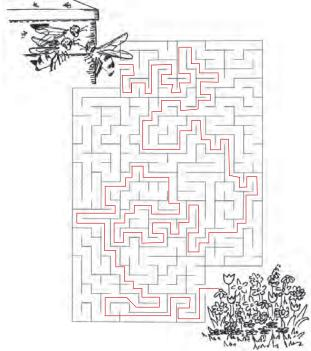
Word Box

Petal Stem Pollen grains Sepal Filament Anther Receptical Stigma LESSON B:

Name:_____ Date:____

BEE MAZE

Bissy has just returned from a wonderful garden that has many flowers. Help her communicate to the other bees how to navigate their way to the garden by finding your way through the maze.



Created with Puzzlemaker on DiscoverSchool.com

WHAT'S THE BUZZ ON BEES

B

FDACS - DIVISION OF DLANT INDUSTR

WHAT'S THE BUZZ ON BEES

FDACS - DIVISION OF PLANT INDUSTRY

- honey bee
- manage pollinate
- pheromone

WORD MATCH

- honeycomb
- larva
- apiary
- hexagon
- hive beekeeper
- feral colony



g a place where beehives are placed near flowers and water

__i__ a person who raises bees

____ a population of plants or animals in a particular place that belong to one species

k having escaped from domestication and become wild

h a polygon of six angles and six sides

i a container for housing honey bees

a a bee that produces honey and lives in colonies

e a mass of six-sided wax cells built by honey bees in their nest to contain young bees and stores of honey

__f __ a young wingless often wormlike form that hatches from the egg of many insects

to make and keep under one's control

___ a chemical substance (as a scent) that is produced by an animal and serves as a signal to other individuals of the same species to engage in some kind of behavior (as mating)

_c to place pollen on the stigma of

WHAT'S THE BUZZ ON BEES


C

LESSON C:

Name: Date:

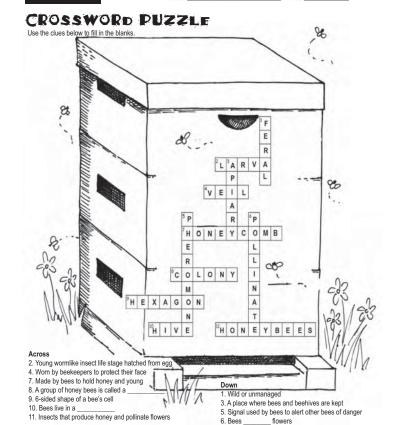
BEE MAZE

Help Bissy find her way back to the hive.



LESSON C:

Name: Date:



Created with Puzzlemaker on DiscoverSchool.com

WHAT'S THE BUZZ ON BEES

C

Name:	Date:

WHERE BEES MIGHT BE

Africanized honey bees are not very picky when it comes to selecting a nesting site. Below is an illustration that contains some of the places bees might chose to make their home. List as many places as you can find in the picture below where bees may make their homes.

1. wood piles
2. rain gutters
3. attics
4. chimneys

8. under porches 9. grills 10. under picnic tables/benches

11. bird houses

5. trees 6. air conditioners 12. wheel barrows

7. flower pots

13. mail boxes 14. water meters



WHAT'S THE BUZZ ON BEES

LESSON D:

WORD MATCH

- a, honey bee
- b. pollen sac
- c. pheromone d. insect
- e. beekeeper f. nectar
- g. hive
- h. pollinate i. beneficial
- i. hvbrid



_e__ a person who raises bees

_i__ producing results that are good for health and happiness

_k___ serving to defend or protect

_g__ a container for housing honeybees

_a__ a bee that produces honey and lives in colonies

_i__ an offspring of parents with different genes especially when of different races, breeds, species, or genera

_d__ any of a class of arthropods with the body clearly divided into a head, thorax, and abdomen, with three pairs of jointed legs, and usually with one or two pairs of wings

_f___ a sweet liquid given off by plants and especially by the flowers and used by bees in making honey

_b__ one of the pouches of a seed plant anther in which pollen is formed

_h___ to mark or smudge with pollen

_c__ a chemical substance (as a scent) that is produced by an animal and serves as a signal to other individuals of the same species to engage in some kind of behavior (as mating)

WHAT'S THE BUZZ ON BEES

LESSON D:

Name:	Date:

More defensive More defensive More defensive up to 16 times a year Have slightly smaller wings Have slightly smaller wings Produce honey Swarm, or reproduce, unty once or twice a year Have slightly smaller wings Produce honey Swarm, or reproduce, only once or twice a year Managed by beekeepers More bees come out to defend the hive Very similar in appearance Rought over in the 1600's by European settlers Accidentally introduced Swarm, or reproduce Can work in hotter weather Colonies have workers, Build nests in dry protected areas Queens lay up to 4,000 eggs a day drones and queens Build nests in dry protected areas	Produce honey Polinate plants Very similar in appearance Swarm, or reproduce Colonies have workers, drones and queens		Not defensive unless provoked Swarm, or reproduce, only once or twice a year Managed by beekeepers
Produce honey Produce honey Polimate plants Very similar in appearance Swarm, or reproduce Colonies have workers, drones and queens	Produce honey Produce honey Pollinate plants Very similar in appearance Swarm, or reproduce Colonies have workers, drones and queens		Not defensive unless provoked Swarm, or reproduce, only once or twice a year Managed by beekeepers
Produce honey Produce honey Pollinate plants Very similar in appearance Swarm, or reproduce Colonies have workers, drones and queens	Produce honey Produce honey Pollinate plants Very similar in appearance Swarm, or reproduce Colonies have workers, drones and queens		Not defensive unless provoked Swarm, or reproduce, only once or twice a year Managed by beekeepers
Produce honey Pollinate plants Very similar in appearance Swarm, or reproduce Colonies have workers, drones and queens	Produce honey Polinate plants Very similar in appearance Swarm, or reproduce Colonies have workers, drones and queens		Not defensive unless provoked Swarm, or reproduce, only once or twice a year Managed by beekeepers
Produce honey Pollinate plants Very similar in appearance Swarm, or reproduce Colonies have workers, drones and queens	Produce honey Pollinate plants Very similar in appearance Swarm, or reproduce Colonies have workers, drones and queens		Swarm, or reproduce, only once or twice a year Managed by beekeepers
Polinate plants Very similar in appearance Swarm, or reproduce Colonies have workers, drones and queens	Polinate plants Very similar in appearance Swam, or reproduce Colonies have workers, drones and queens	-	Managed by beekeepers
Very similar in appearance Swarm, or reproduce Colonies have workers, drones and queens	Very similar in appearance Swarm, or reproduce Colonies have workers, drones and queens	_	
Swarm, or reproduce Colonies have workers, drones and queens	Swarm, or reproduce Colonies have workers, drones and queens		Brought over in the 1600's by European settlers
Colonies have workers, drones and queens	Colonies have workers, drones and queens		Queens lay up to 2,000 eggs a day
			Build nests in dry protected areas
Build nests almost anywhere	Build nests almost anywhere		
		Build nests almost anywhere	

Name:	Date:

BISSY BEE TRIVIA

Answer the questions below for extra bee knowledge.

What do baby bees eat?

Where is honey stored by bees? Honeycomb

When a worker bee finds a good source of food, how does she tell the hive?

She does a dance or releases pheromones that signal other bees

Why are honey bees called social insects? They share the same dwelling and practice division of labor

How many times can a worker honey bee use its stinger?

Once

What is the male part of the flower called where the pollen is developed and contained?

What foods use honey as an ingredient? Name one. Cookies, cereal, candy

Where are bees and beehives kept? Apiary

What are two important jobs of honey bees?

If you are outside and hear buzzing of bees, what do

you do?
Run inside and tell an adult

Honey production and pollination

How should you remove a stinger?

Scrap it, never squeeze it

Name at least three jobs of a worker bee. Foraging, tending to the hive, caring for the queen

gathering pollen, feeding baby bees, bulding the honey

How many sides do a cell of a honeycomb have?

What are some products of the hive?

Wax, royal jelly, honey, propolis

What attracts bees?

Sweet scents, color, noise and movement

What kind of animal is a honey bee?

How many kinds of insects are there?

20 -30 million

What insects are usually mistaken for bees?

Leaf-cutting bee, Bumble bee, horse and deer fly, hornet, wasp, yellow jacket, carpenter bee

What is the largest honey bee? Is it the worker,

drone or queen?

WHAT'S THE BUZZ ON BEES

FDACS - DIVISION OF PLANT INDUSTRY

ACVTIVITY	

Name: Date:

HELP BISSY AND GRIZELDA FIGURE OUT THEIR DIFFERENCES (PAGE 2 OF 2)

How much longer does a European woker honey bee live compared to an Africanized worker honey bee worker during the spring and summer?

How much longer does a European woker honey bee live compared to an Africanized worker honey bee worker during the winter?

How many days does an Africanized honey bee live from egg hatching to the end of adulthood in the summer? In the winter?

The maximum number of worker bees in a well-managed hive is about 60,000. How many days would it take for a European honey bee queen to lay that many eggs?

If Africanized honey bees migrate 200 miles northward in an average year, how long will it take the AHB to migrate: a. 2,750 miles? b. 3,020 miles? c. 5,114 miles?

Question Source: Africanized Honey Bees on the Move Lesson Plans The University of Arizona Africanized Honey Bee

BONUS ACVTIVITY:

Name: Date:

HELP BISSY AND GRIZELDA FIGURE OUT THEIR DIFFERENCES (PAGE 1 OF 2)

Use the following information about European honey bees and Africanized honey bees to answer these math questions

INFORMATION

Maximum number of eggs laid daily by the queen: European Bees 2,000 eggs

Africanized Bees 4,000 eggs

Average number of days a worker bee needs to complete all developmental stages from egg to adult: European Bees 20 days

Africanized Bees 19 days

Average length of time worker bees live during the spring and summer:

European Bees 42 days

Africanized Bees 24 days

Average length of time worker bees live during the winter:

European Bees 135 days Africanized Bees 90 days

QUESTIONS:

How long would it take for a colony of Africanized honey bees to lay 10,000 eggs?

How long would it take for a colony of European honey bees to lay 10,000 eggs?

What is the maximum number of eggs that one European honey bee queen can produce in a year?

What is the maximum number of eggs that one Africanized honey bee queen can produce in a year?

WHAT'S THE BUZZ ON BEES

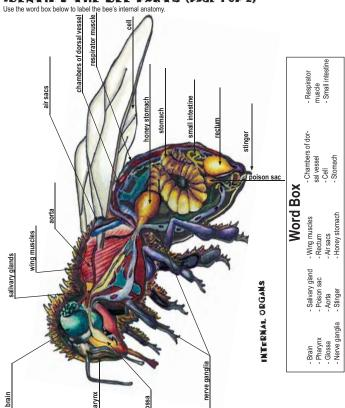


FDACS - DIVISION OF PLANT INDUSTRY

BONUS ACTIVITY:

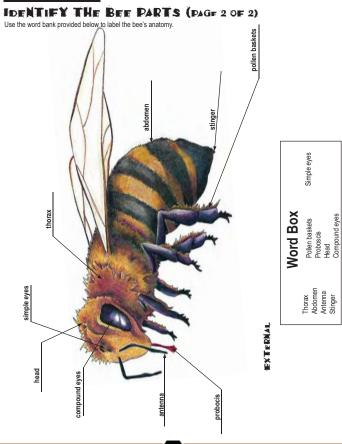
Name: Date:	
-------------	--

IDENTIFY THE BEE PARTS (PAGE 1 OF 2)



(E

BONUS ACTIVITY:



WHAT'S THE BUZZ ON BEES FDACS - DIVISION OF PLANT INDUSTRY